www.international-agrophysics.org

# Design of new gluten-free extruded rice snack products supplemented with fresh vegetable pulps: the effect on processing and functional properties

Katarzyna Lisiecka<sup>1</sup><sup>0</sup>, Agnieszka Wójtowicz<sup>1</sup><sup>0</sup>\*, Abdallah Bouasla<sup>2</sup>, and Kamila Kasprzak<sup>3</sup><sup>0</sup>

<sup>1</sup>Department of Thermal Technology and Food Process Engineering, University of Life Sciences in Lublin, Głęboka 31, 20-612, Lublin, Poland

<sup>2</sup>Laboratoire de Génie Agro-Alimentaire, Institut de la Nutrition, de l'Alimentation et des Technologies Agro-Alimentaires, Université Frères Mentouri Constantine 1, Algeria

<sup>3</sup>Department of Inorganic Chemistry, Medical University of Lublin, Chodźki 4a, 20-093 Lublin, Poland

Received August 6, 2020; accepted January 3, 2021

Abstract. The aim of this study was to obtain ready-to-eat gluten-free snack products based on rice with the addition of fresh beetroot, carrot, kale, leek and onion pulps in the amounts of 2.5, 5.0, 7.5, and 10.0% (w/w). The snacks were processed using extrusion-cooking at various screw speeds (80, 100 and 120 rpm). The total phenolics content, processing efficiency, specific mechanical energy, expansion ratio, bulk density, colour and texture profile were determined. The results showed that the type and amount of vegetable pulp added had a significant effect on the total phenolics content, expansion ratio, bulk density and colour profile of the newly produced gluten-free snacks. Generally, the screw speed had a significant effect on processing efficiency. Moreover, the interactions between the content of the vegetable additives and the screw speed had significant effects on the total phenolics content, processing efficiency, physical properties and texture of the snack products. The research demonstrated the possibility of using fresh vegetable pulps as nutritionally valuable ingredients for glutenfree extruded snacks.

K e y w o r d s: extrusion-cooking, extruded snack, vegetable pulp, processing conditions, extrusion-cooking screw speed, texture

#### INTRODUCTION

Vegetables are valuable components of the average daily diet due to their positive role in preventing or protecting against many diseases, including cardiovascular diseases, cancer and others (Baars et al., 2019). These beneficial effects may be explained by the presence of several bioactive components (polyphenols, vitamins, minerals) that act to improve the overall health of the individual. A healthy diet for adults should include vegetable consumption within the range of 400 to 500 g per day. This dose is sufficient to improve the odds of avoiding chronic diseases (Oyebode et al., 2014). Gluten intolerance and celiac disease are examples of genetically determined chronic diseases. People with celiac disease are permanently sensitive to gluten due to minor intestinal mucosal injury and malabsorption (Usai-Satta et al., 2017). A strict gluten-free diet must be followed throughout the lifespan of the individual concerned and inevitably restricts social activity and impinges on the quality of life of the patient (Bascuñán et al., 2017). Rice flour is an acceptable alternative to wheat flours for those with gluten intolerance.

Snack products produced by the extrusion-cooking process are very popular and have a favourable economic position among snack food items – which can be prepared in a variety of ways (*e.g.* fried or baked). In general terms, most extruded snack products are produced with cereal

<sup>\*</sup>Corresponding author e-mail: agnieszka.wojtowicz@up.lublin.pl

flours or starches (Korkerd *et al.*, 2016). Their great advantages are specific marketable features, including crispness and visual appeal. The production process, besides the heating, shearing and pressure treatment allows for the simultaneous mixing of various raw materials, which in turn makes it possible to obtain enriched final products. The optimal raw materials for the production of directly expanded snack products are corn and rice flours or grits (Pęksa *et al.*, 2017). However, snack foods based on corn and rice are nutrient-poor. Therefore, it is recommended to enrich the composition of corn or rice snacks with various valuable additives in order to enhance their health benefits (Altan *et al.*, 2008).

In the literature, some information may be found concerning supplemented gluten-free snacks based on corn with various additives, such as Moldavian dragonhead leaves, tomato powder, powdered fruit (Wójtowicz et al., 2017, 2018, 2019) or with chickpea, defatted soy flour, guar gum (Shah et al., 2017), and many others. For the human diet, in the search for new natural sources of antioxidants, it is recommended to apply the determination of the total phenolics content (TPC) as an indicator of the antioxidant potential of possible foodstuffs (Lucas González et al., 2016). Of particular note is the fact that, in many cases, phenolic compounds are activated after the damage of plant tissues. In previous studies, for example, an increase in the TPC was observed due to the contribution of powdered tomato, broccoli flour and cauliflower by-products (Bisharat et al., 2015; Wójtowicz et al., 2018; Stojceska et al., 2009). To date, corn extrudates have been fortified using dehydrated broccoli, olive paste (Bisharat et al., 2015), powdered tomato (Wójtowicz et al., 2018), red cabbage (Stojceska et al., 2009), dried fruit (Wójtowicz et al., 2019), pumpkin flour (Poliszko et al., 2019) or cauliflower and fruit pomace by-products (Stojceska et al., 2008; Paraman et al., 2015).

There is a growing market for extruded sweet or savoury snacks. At the same time, there is a particular focus on the possibility of saving water and energy in the food production sector (Food Industry Sustainability Strategy, 2006). The addition of pulp from fresh vegetables serves not only to enhance the development of new types of products, it also allows for a significant reduction in the consumption of water and energy during a processing which results in the omission of the drying step (Lisiecka and Wójtowicz, 2020). However, to the best of our knowledge, no studies have been carried out to date in order to produce ready-toeat gluten-free extrudates supplemented with fresh vegetable pulp. The presentation of the following research will provide an answer as to whether it is possible to enrich rice snacks with fresh vegetable pulps in order to achieve desirable and valuable snack products to be enjoyed by those with gluten intolerance or celiac disease. Hence, this study is aimed at evaluating the effect of the addition of selected vegetable pulps and screw speeds on certain properties of gluten-free rice snacks.

#### MATERIALS AND METHODS

The basic raw material used to prepare gluten-free snacks was rice flour (Aro, MAKRO Cash and Carry, Lublin, Poland) with a particle size of below 500  $\mu$ m, a caloric value of 1 441 kJ/339 kcal, 1.0% fat, 74.0% carbohydrates, 1.6% total fibre, 8.2% protein (producer's data) and a moisture content of 13.1%. Selected vegetables were used as additives, including beetroot (B), carrot (C), kale (K), leek (L) and onion (O) (purchased from the local market). The fresh vegetables were cleaned, peeled, drained and pulped using a laboratory grinder (Grindomix GM 200, RETSCH GmbH, Haan, Germany) with 0.5 mm sieve openings to achieve a pulp with a particle size below 500  $\mu$ m. The moisture content of the fresh pulp was as follows: beetroot 92.09%, carrot 87.10%, kale 85.89%, leek 87.40% and onion 87.35%.

The freshly pulped vegetables were blended with rice flour in the following amounts; 2.5, 5.0, 7.5 and 10.0% (w/w), while 100% rice flour snack products were used as a control. In the preliminary study, it was found that a 10.0% (w/w) level is the maximum that can be applied to rice-based snacks that are processed with a single screw extruder to achieve expanded products. The blends were set aside for 2 h to equilibrate the moisture content supplied by the fresh vegetables. The final moisture content of the blends was determined according to the AACC 44-19.01 method (AACC, 2011). The extruded rice and vegetable snacks were made using a single screw extruder-cooker TS-45 (Z.M.Ch. Metalchem, Gliwice, Poland) with a ratio of screw length to diameter of L/D=12 and a 3:1 compression ratio. The temperature profile in the extruder was set to 125-145-125°C and the screw speed was set at 80, 100 and 120 rpm. The extrudates were shaped with a single open 3-mm circular forming die and cut into 30-mm long snacks. Finally, the snack products were collected, cooled down to ambient temperature and stored in polyethylene bags at room temperature prior to testing.

Methanol extracts of the produced extrudates were prepared in order to evaluate the total phenolics content. In brief, 0.5 g of sample was extracted separately with 5 mL of 50% methanol (POCH, Gliwice, Poland). Next, the obtained extracts were shaken for 30 min using a rotator Multi RS-60 (Biosan, Riga, Latvia) operating at 5000 rpm. The homogenate was then centrifuged at the same velocity for 10 min using a T24D-type centrifuge (Medizinetechnik, Leipzig, Germany) (Lisiecka *et al.*, 2019). The extraction was carried out twice. The collected supernatants were mixed and used for further analysis.

The total phenolics content was measured for the methanolic extracts. In brief, 0.05 mL of extract was added to 0.1 mL of water and 0.4 mL of Folin-Ciocalteau reagent (in a ratio of 1:5 with distilled water). After 3 min, 2 mL of 10% sodium carbonate was added and the product was vigorously shaken for 1 min (as a reference sample, 0.05 mL of the tested extract was replaced by 50% methanol) (Lisiecka *et al.*, 2019). Subsequently, the absorbance was measured at 725 nm, using a spectrophotometer (Model 9423, ALT, USA) and the total phenolics content (TPC) was expressed in terms of a gallic acid equivalent (GAE) in mg 100 g<sup>-1</sup> of dry weight (d.w.). The measurements were conducted twice.

For all of the tested snack products, the processing efficiency (Q) was determined in terms of the ratio of the mass of the obtained snack item at a certain time, while the specific mechanical energy (SME) was calculated based on a formula proposed by Lisiecka and Wójtowicz (2020).

The moisture content (MC) of the snack products was tested by means of applying the AACC 44-19.01 method (AACC, 2011), while the water activity (WA) was evaluated using LabMaster-aw (Novasina AG, Lachen, Switzerland) in 3 replicates.

The expansion ratio (ER) was assessed as the ratio of snack diameter to the diameter of the forming die, with the dimensions being obtained by utilizing an electronic calliper. Bulk density (BD) was evaluated as the mass divided by the equivalent volume of snack product. The tests were performed in 10 and 5 replicates for ER and BD, respectively (Wójtowicz *et al.*, 2018).

The colour profile of the ground extrudates were defined by using a colorimeter in the CIE-Lab system in terms of lightness (L\*), as well as colour descriptors: a\* as the balance between redness (+) and greenness (-), b\* as the balance between yellowness (+) and blueness (-), and  $\Delta E$  as the total colour change within 10 repetitions (Darvishi *et al.*, 2014; Wójtowicz *et al.*, 2017).

The texture apparatus Zwick/Roell BDO-FB0.5TH (Zwick GmbH and Co., Ulm, Germany) equipped with a 5-blade Kramer cell was used to perform the texture profile. A single layer of snacks was placed flat in the measuring chamber and a double compression test was applied with the working head test speed of 100 mm min<sup>-1</sup>. The following textural properties were determined: hardness (H), crispness (CR) fracturability (FR), springiness (S), and cohesiveness (C) (Wójtowicz *et al.*, 2019). Measurements were performed in 2 replicates.

The final acceptability (A) rating for consumers' preferences was evaluated by using a 9-point hedonic scale by a panel of 15 members, where the minimum rating meant "extreme dislike" and the maximum rating meant "extreme like" (Wójtowicz *et al.*, 2018).

A statistical analysis was performed using the Statistica 13.3 software (StatSoft, Tulsa, USA). The statistical differences between the mean values were determined by applying ANOVA, followed by the Tukey posthoc test at  $\alpha$ =0.05. The variables analysed were the additive amount and the screw speed applied during processing. A response surface methodology was used to show the effect of multiple variables with a second order polynomial model. An

analysis of variance was conducted, and the F and p values were determined to evaluate the effects of single variables and their interactions on snack properties.

# RESULTS AND DISCUSSION

As shown in Table 1, the results of TPC indicated that along with the increased addition of fresh vegetable pulps in snack products, the total phenolics content increased as compared to the control rice snacks. This was due to the application of vegetable additives with a high antioxidant potential (Bisharat et al., 2015; Shetty et al., 2013). Moreover, Stojceska et al. (2009), in samples containing red cabbage, reported that extrusion-cooking increased the level of total antioxidant capacity and total phenolic compounds. The maximum TPC 24.83 mg GAE 100 g<sup>-1</sup> was noted for snack products supplemented with 10.0% w/w fresh beetroots and produced at 120 rpm, while the minimum level of total phenolics (7.87 mg GAE 100 g<sup>-1</sup>) was observed for control rice snack products extruded at 100 rpm. Samples with the highest amount of TPC characterized the highest initial moisture content of the blend, which could protect phenolic compounds from extensive destruction during extrusion-cooking. In contrast, the control snack products had the lowest TPC, as well as the lowest initial moisture content among all of the blends. This had an influence on the high shear stress noted during processing. Previous research has shown that adding external water, which increases the moisture content of extruded blends, leads to a decrease in the total phenolics content in the obtained snack items (Bisharat et al., 2015). In our research, the opposite tendency was observed because vegetables were incorporated as a fresh pulp and all of the bioactive components were retained in the processed materials, together with the water they contained. Due to the type of vegetables being used as additives, significant differences in TPC were found, especially in the cases where beetroot and carrot was used (Table 1). At the same time, small differences were observed between extrudates enriched with kale and leek, while the snacks with onion addition did not differ significantly except in the case of 10% w/w supplementation. Moreover, the content of vegetable additives showed significant effects on TPC for all of the tested snack products, as well as in the interactions between the additive level and the screw speed applied during processing (Table 2). However, the screw speed as a single variable had an insignificant effect on the TPC of the resulting rice snack product. Our results are similar to that reported by Bisharat et al. (2015), who found that, during the extrusion-cooking of corn snack products with broccoli flour, the phenolics content in the extrudates was not significantly affected by the screw rotational speed.

Processing efficiency and energy requirements are very important factors for the food industry. According to the results presented in Fig. 1, the highest value of Q was

**Table 1.** Results of total phenolics content (n = 2), colour coordinates L\*, a\*, b\* and total colour change  $\Delta E$  index (n = 10) of rice snacks enriched with vegetable pulp processed at various screw speeds

Vegetable	Additive	Screw	TPC	Colour profile						
type	amount (%)	speed (rpm)	$(mg GAE 100 g^{-1})^{-1}$	L*	a*	b*	ΔΕ			
		80	$8.30\pm0.05^{\rm a}$	$89.42\pm0.49^{\text{e}}$	$2.24\pm0.50^{\text{ab}}$	$15.18\pm0.63^{\text{ab}}$	ref			
Control	0	100	$7.87\pm0.05^{\rm a}$	$90.87\pm0.81^{\text{e}}$	$2.20\pm1.14^{ab}$	$15.49 \pm 1.05^{\text{ab}}$	ref			
macks		120	$8.68\pm0.11^{\text{a}}$	$89.50 \pm 1.90^{\text{e}}$	$2.89 \pm 1.55^{\text{ab}}$	$15.59\pm2.20^{\text{ab}}$	ref			
		80	$11.71\pm0.54^{\rm b}$	$84.86 \pm 1.70^{\text{cd}}$	$2.82\pm0.30^{\text{ab}}$	$20.59\pm0.34^{\rm bc}$	7.10			
	2.5	100	$11.76\pm0.05^{\rm b}$	$84.77 \pm 1.40^{\text{cd}}$	$2.39\pm0.34^{\text{ab}}$	$20.04\pm1.16^{\text{bc}}$	6.57			
		120	$13.16\pm0.38^{\rm bc}$	$83.67 \pm 1.49^{\text{cd}}$	$2.98\pm0.63^{\text{ab}}$	$19.14\pm1.05^{\rm bc}$	6.88			
		80	$14.08\pm0.54^{\rm bc}$	$82.19 \pm 1.63^{\circ}$	$3.99\pm0.44^{\rm b}$	$28.98 \pm 1.22^{\text{de}}$	15.75			
	5.0	100	$13.00\pm0.43^{\rm bc}$	$82.35\pm0.94^{\rm c}$	$4.04\pm1.07^{\rm bc}$	$27.75\pm1.32^{\text{de}}$	14.94			
		120	$13.65\pm0.32^{\rm bc}$	$82.69\pm0.26^{\rm c}$	$3.98\pm0.27^{\text{b}}$	$27.99 \pm 1.39^{\text{de}}$	14.22			
Beetroot		80	$13.27\pm0.20^{\rm bc}$	$81.12\pm2.23^{\circ}$	$5.47 \pm 1.45^{\rm c}$	$29.13\pm2.05^{\text{e}}$	16.79			
	7.5	100	$13.60\pm0.05^{\rm bc}$	$82.07 \pm 1.54^{\rm c}$	$5.50\pm0.75^{\rm c}$	$30.78\pm0.77^{\text{e}}$	17.33			
		120	$13.87\pm0.43^{\rm bc}$	$82.73 \pm 1.57^{\rm c}$	$5.01\pm0.68^{\rm c}$	$28.82\pm1.51^{\text{de}}$	15.04			
		80	$23.32\pm0.92^{\rm d}$	$77.82\pm3.53^{\text{bc}}$	$9.45\pm0.82^{\text{e}}$	$27.96 \pm 1.55^{\text{de}}$	18.71			
	10.0	100	$23.69\pm0.65^{\rm d}$	$79.31\pm3.39^{\text{bc}}$	$8.84 \pm 1.77^{\rm d}$	$28.31 \pm 1.94^{\text{de}}$	17.68			
		120	$24.83\pm0.49^{\text{e}}$	$77.70\pm3.94^{\rm bc}$	$8.81 \pm 1.16^{\text{d}}$	$28.61 \pm 1.52^{\text{de}}$	18.58			
		80	$9.01\pm0.22^{\rm ab}$	$85.06\pm0.36^{\rm d}$	$3.26\pm0.32^{\text{b}}$	$17.71\pm0.40^{\text{b}}$	5.15			
	2.5	100	$9.28\pm0.05^{\text{ab}}$	$83.84\pm0.78^{\rm c}$	$3.63 \pm 1.06^{\text{b}}$	$19.80\pm1.03^{\text{bc}}$	7.26			
		120	$9.60\pm0.27^{\rm ab}$	$85.21\pm0.18^{\rm c}$	$3.01\pm0.42^{\text{b}}$	$18.08 \pm 1.61^{\text{b}}$	5.01			
		80	$9.06\pm0.16^{\rm ab}$	$82.54\pm0.54^{\rm c}$	$4.93\pm0.27^{\rm bc}$	$20.05\pm0.31^{\circ}$	8.85			
	5.0	100	$10.03\pm0.27^{\text{ab}}$	$83.01 \pm 1.27^{\text{c}}$	$4.25\pm0.76^{\rm bc}$	$19.48\pm0.53^{\text{bc}}$	7.92			
~		120	$10.68\pm0.59^{\text{ab}}$	$84.26 \pm 1.22^{\text{cd}}$	$3.89\pm0.31^{\text{b}}$	$18.64\pm0.57^{\text{b}}$	6.20			
Carrot		80	$14.68\pm0.27^{\rm c}$	$82.39 \pm 1.37^{\text{c}}$	$5.35\pm0.23^{\rm c}$	$22.79\pm0.34^{\text{cd}}$	10.63			
	7.5	100	$14.35\pm0.27^{\circ}$	$83.21\pm1.82^{\rm c}$	$5.59\pm0.23^{\rm c}$	$23.11\pm0.20^{\text{cd}}$	10.45			
		120	$14.03\pm0.05^{\rm c}$	$81.62\pm1.70^{\rm c}$	$5.17\pm1.34^{\rm c}$	$22.05\pm1.28^{\text{cd}}$	10.49			
		80	$22.18\pm0.32^{\rm d}$	$79.93 \pm 1.02^{\text{bc}}$	$5.11 \pm 1.19^{\rm c}$	$24.67\pm0.65^{\text{d}}$	13.73			
	10.0	100	$23.80\pm1.35^{\rm d}$	$77.09 \pm 1.27^{\text{bc}}$	$5.91\pm0.85^{\rm c}$	$24.26\pm1.12^{\text{d}}$	15.65			
		120	$23.26\pm1.08^{\rm d}$	$80.63\pm2.64^{\rm c}$	$4.18\pm0.31^{\rm bc}$	$23.96\pm0.41^{\text{cd}}$	12.31			
		80	$8.84\pm0.05^{\rm a}$	$80.43\pm2.78^{\rm c}$	$1.95\pm0.67^{\text{a}}$	$14.84 \pm 1.01^{\text{a}}$	9.01			
	2.5	100	$9.38\pm0.16^{\rm a}$	$79.54\pm0.98^{\rm bc}$	$2.17\pm0.65^{ab}$	$15.63 \pm 1.02^{\text{ab}}$	9.97			
		120	$8.68\pm0.43^{\text{a}}$	$79.79\pm2.39^{\text{bc}}$	$2.08\pm0.81^{\text{ab}}$	$13.38\pm1.32^{\mathtt{a}}$	10.05			
		80	$10.84\pm0.11^{\rm ab}$	$78.08\pm2.78^{\mathrm{bc}}$	$1.87\pm0.73^{\text{a}}$	$17.19 \pm 1.34^{\text{b}}$	11.53			
	5.0	100	$10.90\pm0.16^{\text{ab}}$	$78.28\pm2.94^{\rm bc}$	$1.81\pm0.54^{\rm a}$	$15.10\pm1.52^{\text{ab}}$	11.24			
		120	$11.17\pm0.32^{\text{b}}$	$78.94\pm0.77^{\mathrm{bc}}$	$1.60\pm0.63^{\text{a}}$	$15.71\pm0.81^{\text{ab}}$	10.70			
Kale		80	$11.81\pm0.22^{\text{b}}$	$75.69 \pm 1.26^{\text{b}}$	$1.96\pm0.61^{\text{a}}$	$16.55\pm0.96^{\text{ab}}$	14.70			
	7.5	100	$11.60\pm0.43^{\text{b}}$	$76.63 \pm 1.15^{\text{b}}$	$1.93\pm0.56^{\text{a}}$	$16.60\pm0.99^{\text{ab}}$	13.54			
		120	$11.33\pm0.06^{\text{b}}$	$74.70\pm12.02^{\text{ab}}$	$2.07\pm0.60^{\text{ab}}$	$18.97\pm0.85^{\text{b}}$	15.05			
		80	$12.03\pm0.54^{\rm b}$	$71.09\pm0.67^{\rm a}$	$1.47\pm0.50^{\rm a}$	$20.37\pm0.32^{\rm bc}$	18.39			
	10.0	100	$13.70\pm0.49^{\rm bc}$	$73.11\pm2.62^{\mathtt{a}}$	$1.36\pm1.54^{\rm a}$	$19.57\pm0.38^{\rm bc}$	16.44			
		120	$14.03\pm0.38^{\rm bc}$	$72.68\pm3.27^{\rm a}$	$1.87\pm0.65^{\rm a}$	$17.82 \pm 1.87^{\text{b}}$	17.23			

TPC – total phenolics content; L\* – lightness; a\* – balance between redness (+) and greenness (-); b\* – balance between yellowness (+) and blueness (-);  $\Delta E$  – total colour change index; <sup>a-e</sup> – means indicated with similar letters in columns do not differ significantly at  $\alpha = 0.05$ .

Table 1. Contninuatio	Tabl	1.	Contninuation
-----------------------	------	----	---------------

Vegetable	Additive	Screw	TPC	Colour profile						
type	amount (%)	speed (rpm)	$(mg GAE 100 g^{-1})$	L*	a*	b*	ΔΕ			
		80	$9.28\pm0.16^{\rm a}$	$85.22\pm0.12^{\text{d}}$	$2.60\pm0.38^{\rm ab}$	$15.10\pm0.30^{\text{ab}}$	4.22			
	2.5	100	$8.95\pm0.05^{\text{a}}$	$84.65\pm0.66^{\text{cd}}$	$3.32\pm0.35^{\rm b}$	$14.88\pm0.32^{\rm a}$	5.02			
		120	$9.49\pm0.27^{\rm a}$	$84.86\pm0.48^{\text{cd}}$	$3.97\pm0.55^{\text{b}}$	$15.58\pm0.37^{ab}$	4.82			
		80	$10.03\pm0.27^{\text{ab}}$	$85.90 \pm 1.09^{\rm d}$	$2.69\pm0.78^{ab}$	$16.78\pm0.53^{ab}$	3.90			
	5.0	100	$10.52\pm0.22^{\text{ab}}$	$85.54 \pm 1.83^{\rm d}$	$3.69\pm0.41^{\text{b}}$	$15.92\pm0.49^{ab}$	6.52			
- 1		120	$10.30\pm0.11^{\text{ab}}$	$84.09\pm0.61^{\text{cd}}$	$3.30\pm0.35^{\rm b}$	$15.43\pm0.62^{\text{ab}}$	5.49			
Leek		80	$11.76\pm0.27^{\text{b}}$	$84.31\pm0.51^{\text{cd}}$	$3.57\pm0.40^{\text{b}}$	$15.80\pm0.26^{\text{ab}}$	5.32			
	7.5	100	$11.44\pm0.16^{\rm b}$	$84.66 \pm 1.61^{cd} \qquad 4.14 \pm 0.63^{bc}$		$19.66\pm0.56^{\rm bc}$	8.45			
		120	$11.81\pm0.43^{\rm b}$	$85.50 \pm 1.79^{\text{d}}$	$2.90\pm0.82^{\text{ab}}$	$17.70\pm1.38^{\text{b}}$	4.58			
		80	$13.87\pm0.32^{\text{bc}}$	$82.24\pm3.92^{\circ}$	$3.68\pm0.44^{\text{b}}$	$16.33\pm1.95^{ab}$	7.42			
	10.0	10.0 100 13.88 ± 0		$83.90\pm3.22^{\circ}$	$3.21\pm0.78^{\text{b}}$	$16.34\pm0.71^{\text{ab}}$	5.74			
		120	$14.41\pm0.86^{\rm c}$	$82.75\pm0.79^{\rm c}$	$3.92\pm0.71^{\text{b}}$	$15.62\pm0.71^{\text{ab}}$	6.89			
		80	$9.01\pm0.22^{\text{a}}$	$85.85\pm0.59^{\rm d}$	$3.52\pm0.37^{\text{b}}$	$16.33\pm0.27^{ab}$	3.97			
	2.5	100	$9.22\pm0.11^{\text{a}}$	$86.17 \pm 1.39^{\rm d}$	$3.41\pm0.28^{\rm b}$	$15.87\pm0.53^{ab}$	3.57			
		120	$9.33\pm0.11^{\text{a}}$	$85.11 \pm 1.58^{\text{d}}$	$4.47\pm0.70^{\rm bc}$	$15.49 \pm 1.22^{ab}$	4.72			
		80	$9.76\pm0.11^{\text{a}}$	$85.62 \pm 1.17^{\text{d}}$	$2.84\pm0.66^{\text{ab}}$	$16.09\pm0.50^{ab}$	3.96			
	5.0	100	$9.65\pm0.22^{\text{a}}$	$85.73\pm2.31^{\text{d}}$	$2.88\pm0.27^{ab}$	$16.00\pm0.72^{ab}$	3.87			
- ·		120	$9.28\pm0.27^{\rm a}$	$83.92\pm3.72^{\circ}$	$4.14\pm1.24^{\rm bc}$	$15.90\pm2.59^{ab}$	5.79			
Onion		80	$9.60\pm0.27^{\rm a}$	$84.69 \pm 1.29^{\text{cd}}$	$3.96\pm0.59^{\text{b}}$	$17.24\pm0.93^{\text{b}}$	5.44			
	7.5	100	$10.14\pm0.11^{\text{ab}}$	$82.30\pm3.98^{\rm c}$	$4.67\pm0.59^{\rm bc}$	$16.74\pm0.97^{\text{ab}}$	3.94			
		120	$10.19\pm0.16^{\rm ab}$	$84.84 \pm 1.71^{\text{cd}}$	$3.37\pm0.55^{\rm b}$	$16.61\pm0.72^{\text{ab}}$	1.39			
		80	$11.33\pm0.16^{\text{b}}$	$84.86 \pm 1.62^{\text{cd}}$	$3.19\pm0.49^{\rm b}$	$16.68\pm0.70^{\text{ab}}$	0.97			
	10.0	100	$11.00\pm0.27^{\text{b}}$	$82.55\pm1.03^{\circ}$	$3.57\pm0.60^{\rm b}$	$17.19\pm1.12^{\rm b}$	1.21			
		120	$11.17\pm0.22^{\text{b}}$	$84.33 \pm 1.52^{\text{cd}}$	$3.16\pm0.81^{\text{b}}$	$16.13\pm0.37^{ab}$	0.53			

45

TPC – total phenolics content; L\* – lightness; a\* – balance between redness (+) and greenness (-); b\* – balance between yellowness (+) and blueness (-);  $\Delta E$  – total colour change index; <sup>a-e</sup> – means indicated with similar letters in columns do not differ significantly at  $\alpha = 0.05$ .

observed for the snack product with a 7.5% (w/w) addition of onion pulp for a recipe produced at 120 rpm (Fig. 1e). The minimum value was noted for extrudates with 10.0% (w/w) carrot pulp addition produced at 80 rpm (Fig. 1b). Thus, increasing the screw speed had the effect of increasing the process efficiency of the production of snack products enriched with fresh vegetable pulp, but the results were dependent on vegetable type. Kręcisz (2016) also noted that during the extrusion-cooking of instant corn gruels and corn-rice blends that Q increased along with the increase in the rotational speed of the extruder screw. Additionally, in our study, the screw speed showed a significant effect on Q, which is comparable to the interaction effect of the content of vegetable pulp additives and screw speed for the same batches for all snack products, except for extrudates with an onion pulp. The amount of vegetable pulp added as a single variable only had a significant effect on Q for snacks after the addition of beetroot and carrot pulp (Table 2). This

effect was similar to the study of Lisiecka and Wójtowicz (2020), who, when adding fresh vegetable pulp to potato-based snack pellets, noted a decrease in the process efficiency with an increase in the additive content. This outcome was caused by an increasing amount of fibrous fractions originating from the fresh pulp rather than starch. In all likelihood, the increased content of vegetables may change the viscosity of the treated material and thereby influence the processing efficiency.

The specific mechanical energy calculated per kg of the obtained snack product increased with the increase in applied screw speed during the extrusion-cooking of snack products with beetroot, carrot and leek pulp – up to 100 rpm, but if kale or onion pulp was added, the SME decreased slightly at 120 rpm. This could be the effect of the lowest content of total carbohydrates in onion and kale, as compared with the other vegetables used in the experiment (Kunachowicz *et al.*, 2017), and thus the lower energy

**Table 2.** Results of analysis of variance of the effect of screw speed, additive type and interactions on phenolics content, processing characteristics and physical properties of rice-based supplemented crisps

Independent variable	Additive type	Dependent variable	Sum of squares effect	df effect	Mean square effect	Sum of squares error	df error	Mean square error	F-test	<i>p</i> value
		TPC Q	807.6 166.7	4 4	201.9 41.68	13.00 181.4	25 25	0.520 7.200	388.3 5.750	$0.000^{\dagger} \\ 0.002^{\dagger}$
	Beetroot	SEM ER BD	0.028 10.29 80004	4 4 4	0.007 2.571 20001	0.089 7.982 8438	25 145 70	0.004 0.055 120.6	1.980 46.71 166.0	$0.129 \\ 0.000^{\dagger} \\ 0.000^{\dagger}$
		TPC Q	948.7 172.1	4 4	237.2 43.03	20.84 219.8	25 25	0.830 58.79	284.5 4.890	$\begin{array}{c} 0.000^{\dagger} \\ 0.005^{\dagger} \end{array}$
	Carrot	SEM ER BD	0.028 12.01 96628	4 4 4	0.007 3.003 24157	0.085 7.641 5855	25 145 70	0.003 0.053 83.64	2.050 56.99 288.8	$0.118 \\ 0.000^{\dagger} \\ 0.000^{\dagger}$
Content of		TPC Q	96.91 87.89	4	24.23 21.97	8.720 310.6	25 25	0.350 12.42	69.50 1.770	$0.000^{\dagger}$ 0.167
additive (%)	Kale	SEM ER	0.019 3.178	4 4	0.005 0.795	0.080 11.84	25 145 70	0.003 0.082	1.500 9.730	0.234 0.000 <sup>†</sup>
		BD TPC Q	14894 121.6 21.78	4 4 4	3 723 30.40 5.455	3 859 6.410 163.8	70 25 25	55.13 0.260 6.550	67.54 118.6 0.830	$0.000^{\dagger}$ $0.000^{\dagger}$ 0.518
	Leek	SEM ER	0.007 5.240	4 4	0.005 1.310	0.090 7.177	25 145	0.004 0.049	0.457 26.46	$0.767 \\ 0.000^{\dagger}$
	Onion	BD TPC Q	5458 26.92 141.1	4 4 4	1 365 6.730 35.27	3 151 2.51 763.2	70 25 25	45.01 0.100 30.53	30.32 66.96 1.160	$0.000^{\dagger}$ $0.000^{\dagger}$ 0.354
		SEM ER BD	0.033 3.606 15845	4 4 4	0.008 0.901 3 961	0.084 3.940 3.130	25 145 70	0.003 0.027 44.71	2.407 32.94 88.60	$0.076 \\ 0.000^{\dagger} \\ 0.000^{\dagger}$
		TPC Q	4.140 156.6	2 2	2.070 78.27	816.5 191.5	27 27	30.24 7.090	0.070 11.03	0.934 0.000 <sup>†</sup>
	Beetroot	SEM ER BD	0.001 0.490 6698	2 2 2	0.005 0.245 3349	0.107 17.7 881 744	27 147 72	0.004 0.121 1135	1.190 2.030 2.940	0.319 0.135 0.059
		TPC Q	2.840 190.5	2 2 2	1.420 95.26	966.7 201.4	27 27 27	35.80 7.460	0.040 12.77	0.961 0.000 <sup>†</sup>
Comput amond	Carrot	SEM ER BD	0.006 1.482 2.624	2 2 2	0.003 0.741 1312	0.108 18.17 99859	27 147 72	0.004 0.124 1387	0.696 6.000 0.946	$0.507 \\ 0.003^{\dagger} \\ 0.393$
Screw speed (rpm)		TPC Q	0.940 294.9	2 2 2	0.470 147.5	104.7 103.6	27 27 27	3.880 3.840	0.120 38.44	$0.886 \\ 0.000^{\dagger}$
	Kale	SEM ER BD	0.001 0.170 2930	2 2 2	0.001 0.085 1465	0.097 14.85 15823	27 147 72	0.004 0.101 219.8	0.172 0.839 6.666	$0.843 \\ 0.434 \\ 0.002^{\dagger}$
		TPC Q	2930 0.890 143.1	2 2 2	0.450 71.54	13 823 127.1 42.45	27 27 27	4.710 1.570	0.090 45.50	0.002 0.910 0.000 <sup>†</sup>
	Leek	SEM ER BD	0.009 0.475 2390	2 2 2	0.005 0.237 1 195	0.087 11.94 6220	27 147 72	0.003 0.081 86.38	1.447 2.920 13.83	0.253 0.057 0.000 <sup>†</sup>

TPC – total phenolics content, Q – processing efficiency, SME – specific mechanical energy, ER – expansion ratio, BD – bulk density, <sup>†</sup>indicates significant effect at  $\alpha = 0.05$ .

Independent variable	Additive type	Dependent variable	Sum of squares effect	df effect	Mean square effect	Sum of squares error	df error	Mean square error	F-test	<i>p</i> value
		TPC	0.130	2	0.070	29.300	27	1.090	0.060	0.940
G 1		Q	116.9	2	58.47	787.3	27	29.16	2.000	0.154
Screw speed	Onion	SEM	0.004	2	0.002	0.114	27	0.004	0.418	0.663
(rpm)		ER	0.669	2	0.334	6.877	147	0.047	7.096	$0.001^{\dagger}$
		BD	2547	2	1273	16428	72	228.2	5.581	$0.006^{\dagger}$
		TPC	815.0	14	58.21	5.600	15	0.370	156.0	$0.000^{\dagger}$
		Q	346.2	14	24.73	1.88	15	0.130	197.8	$0.000^{\dagger}$
	Beetroot	SEM	0.042	14	0.003	0.075	15	0.005	0.600	0.827
		ER	11.62	14	0.830	6.650	135	0.049	16.85	$0.000^{\dagger}$
		BD	88327	14	6309	115.20	60	1.920	3286	$0.000^{\dagger}$
		TPC	961.8	14	68.70	7.71	15	0.510	133.6	$0.000^{\dagger}$
		Q	390.0	14	27.86	1.88	15	0.130	223.0	$0.000^{\dagger}$
	Carrot	SEM	0.038	14	0.003	0.075	15	0.005	0.544	0.869
		ER	14.69	14	1.049	4.967	135	0.037	28.51	$0.000^{\dagger}$
		BD	102387	14	7313	96.00	60	1.600	4571	$0.000^{\dagger}$
Content of the additive		TPC	103.1	14	7.360	2.570	15	0.170	43.02	$0.000^{\dagger}$
		Q	396.6	14	28.33	1.880	15	0.130	226.6	$0.000^{\dagger}$
(%) ×	Kale	SEM	0.024	14	0.002	0.075	15	0.005	0.336	0.976
		ER	4.750	14	0.339	10.27	135	0.076	4.460	$0.000^{\dagger}$
Screw speed (rpm)		BD	18622	14	1330	131.2	60	2.180	608.3	$0.000^{\dagger}$
(ipiii)		TPC	123.3	14	8.810	4.660	15	0.310	28.33	$0.000^{\dagger}$
		Q	183.7	14	13.12	1.880	15	0.130	105.0	$0.000^{\dagger}$
	Leek	SEM	0.021	14	0.002	0.075	15	0.005	0.302	0.985
		ER	6.520	14	0.466	5.897	135	0.043	10.66	$0.000^{\dagger}$
		BD	8 502	14	607.3	107.2	60	1.787	339.9	$0.000^{\dagger}$
		TPC	28.49	14	2.03	0.95	15	0.060	32.11	$0.000^{\dagger}$
		Q	535.3	14	38.24	369.0	15	24.60	1.554	0.203
	Onion	SEM	0.042	14	0.003	0.075	15	0.005	0.600	0.827
		ER	5.087	14	0.363	2.458	135	0.018	19.81	$0.000^{\dagger}$

Table 2. Continuation

TPC – total phenolics content, Q – processing efficiency, SME – specific mechanical energy, ER – expansion ratio, BD – bulk density, <sup>†</sup>indicates significant effect at  $\alpha = 0.05$ .

1346

126.4

60

2.107

14

required for gelatinization at the highest screw speed applied during processing. Altan et al. (2008) also noted a tendency that the increase in rotational speed influenced the increase in the SME values during the extrusioncooking of barley-tomato pomace blends. Other reports explained that enhanced SME was caused by the fact that more energy is supplied from the engine to obtain higher screw rotations (Baik et al., 2004). However, in our experiments, in the case of mechanical energy requirements, independent variables were shown to have an insignificant effect on SME for all of the snack products tested (Table 2). Moreover, minimum values of SME (below 0.24 kWh kg<sup>-1</sup>) were noted during the extrusion of snacks with 2.5% (w/w) of beetroot pulp addition that were produced at 80 rpm (Fig. 2a), while the maximum values (over 0.36 kWh kg<sup>-1</sup>) were observed for extrudates supplemented with 5.0% (w/w) leek pulp produced at 100 rpm (Fig. 2d). Some reports show that the SME outcome value is the result of a combination of moisture content, fibre content and pro-

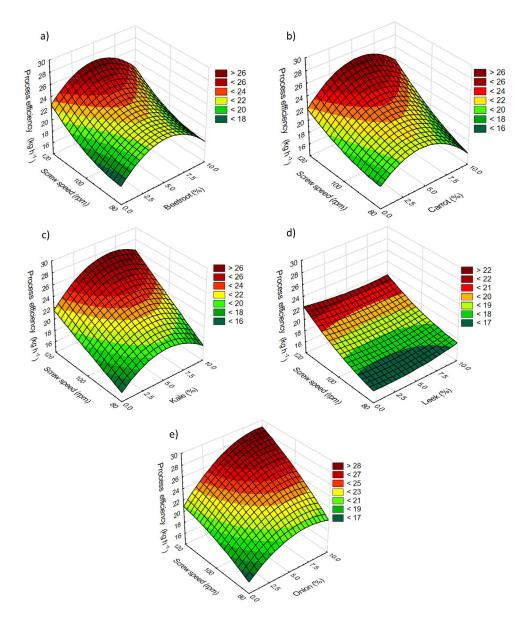
BD

188480

cessing temperature (Stojceska et al., 2009; Altan et al., 2008; Singha et al., 2018). In our study, SME results were in almost all cases traceable to a lowering of the processing energy requirements corresponding to the increased initial moisture content of the blends that contained higher amounts of fresh vegetable pulp. This effect is due to the presence of natural water in the fresh plant pulps. In addition, the application of fresh pulp eliminates the huge energy requirement of drying the vegetables before processing. As reported by Rojas et al. (2020), the energy consumption for the drying process can even reach 84-150 kWh kg<sup>-1</sup>, so the concept of using fresh vegetables seems to be beneficial for the industry if the quality features turn out to be acceptable. Due to the fact that single screw extrusion-cooking is a low energy consumption process, it is therefore possible to make snacks more economically efficient if fresh vegetable pulp is applied to produce supplemented ready-to-eat snacks.

639.1

 $0.000^{\dagger}$ 

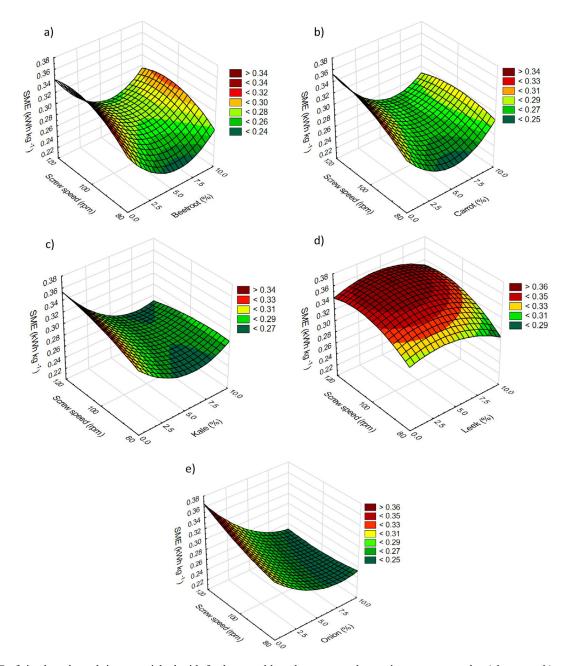


**Fig. 1.** Processing efficiency of rice-based snack products enriched with fresh vegetable pulps processed at various screw speeds: a) beetroot, b) carrot, c) kale, d) leek, e) onion.

The initial moisture content of the rice flour was 13.10% and the prepared blends were characterized by moisture contents that ranged from 14.10 and 14.16% – if 2.5% (w/w) of kale and carrot pulps were used in the blends, respectively. This increased to 21.02% for the blend with 10.0% (w/w) beetroot pulp. Kale and carrot were characterized by low pulp initial moisture content, whereas beetroot pulp had highest values. In general, the moisture content of the blend increased with increasing amounts of fresh ingredients in the recipe, which was expected. However, the final moisture content of the snack products did not exceed 13%, and the differences between the samples were not significant. The moisture contents of the ready-to-eat supplemented snacks were similar to those of the control rice sample (mean MC of 11.90%) and depending on the

type of vegetable pulp used, showed MC values of 12.10-12.87% if beetroot was applied, 10.89-12.19% when carrot was added, 11.41-12.32% for kale addition, 10.46-11.36% if leek was used, and 10.31-11.80% for onion application. The water activity WA of the snacks ranged from 0.50 for the control rice snack products, to 0.55 for snack products with 10.0% (w/w) beetroot or carrot pulp addition. These values of WA were not significantly different and were also stable – thereby ensuring microbiological safety during the storage of snacks.

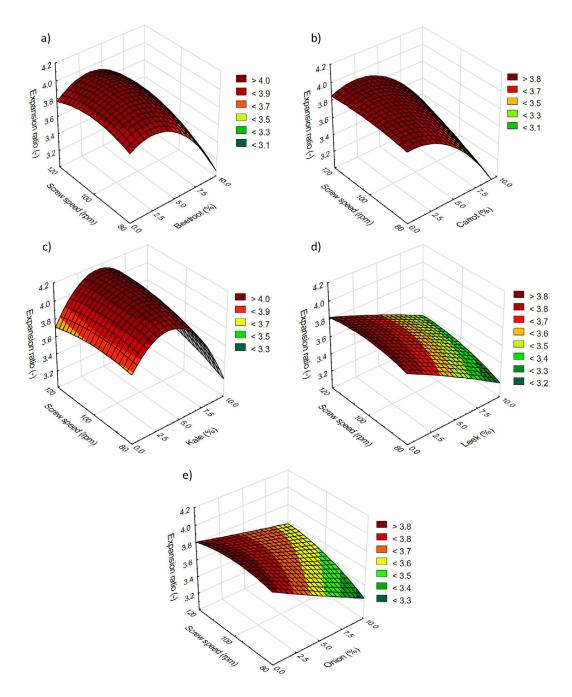
A high degree of expansion is a desirable feature in directly expanded snack products (Poliszko *et al.*, 2019; Shah *et al.*, 2017). The highest expansion ratio was found for snack products supplemented with 5.0% (w/w) of kale pulp produced at 120 rpm (Fig. 3c). In contrast, the lowest



**Fig. 2.** SME of rice-based snack items enriched with fresh vegetable pulps processed at various screw speeds: a) beetroot, b) carrot, c) kale, d) leek, e) onion.

expansion ratio was noted for snack products enriched with 10.0% (w/w) of carrot pulp in the recipe extruded at 80 rpm (Fig. 3b). The ER of the extruded snack products decreased in inverse proportion to the higher additive levels in relation to the control rice snack product, especially when beetroot, carrot, leek or onion pulp were applied (Fig. 3a, b, d, e). A similar relationship was observed for corn extrudates with the addition of dried tomatoes (Wójtowicz *et al.*, 2018). In this case, the effect was attributed to the decreasing amount of starch in favour of the additive, which made it difficult to obtain the porous structure characteristic of expanded snack products. In similar work, the addition of bean flour to corn

snack products led to a significant decrease in the expansion of extrudates, because of the interactions between the increased concentrations of protein and fibre (Anton *et al.*, 2009). In other work, it was found that the high content of dietary fibre from dry herbal plants decreased the expansion of corn snack products supplemented with Moldavian dragonhead (Wójtowicz *et al.*, 2017). The limited expansion of snack products supplemented with fresh vegetable pulp could be the result of the integrated impact of water from plant pulps, as well as decreased starch content due to replacement by vegetable matter. It could also be caused by the increased water content resulting from the addition



**Fig. 3.** ER of rice-based snack products enriched with fresh vegetable pulps processed at various screw speeds: a) beetroot, b) carrot, c) kale, d) leek, e) onion.

of fresh vegetable components. Indeed, we noted that the amount of vegetable additives added had significant effects on ER for all of the snack products. This effect was proportionally similar to the interactions of the content of vegetable additives and screw speeds that occurred in the same batches. As a single variable, the screw speed had a significant effect on ER (Table 2), but only in the case of extrudates supplemented with carrot or onion pulp – which showed the lowest MC in fresh pulp.

According to Lucas *et al.* (2018), an item's bulk density is a measure of its multi-directional expansion and this factor presents the possibility of evaluating the quality of directly expanded extrudates. In the present study, the addition of fresh vegetable pulps and the application of the lowest screw speeds during processing brought about the increased BD of extrudates (Fig. 4). The same phenomenon was observed for extrudates developed from food by-products (Yağcı and Göğüş, 2008). We also recorded the

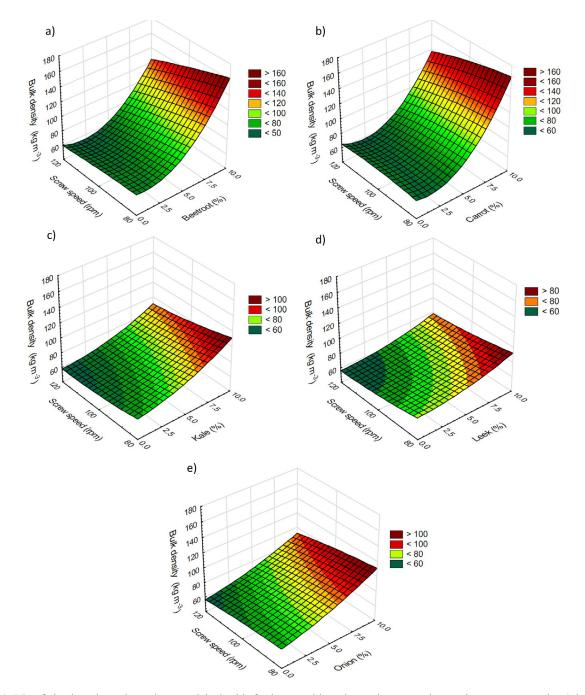


Fig. 4. BD of rice-based snack products enriched with fresh vegetable pulps and processed at various screw speeds: a) beetroot, b) carrot, c) kale, d) leek, e) onion.

highest BD (166.03 kg m<sup>-3</sup>) for extrudates supplemented with 10.0% (w/w) carrot pulp addition processed at a screw speed of 80 rpm (Fig. 4b), while the lowest (48.96 kg m<sup>-3</sup>) was observed for rice snack products enriched with 2.5% (w/w) beetroot pulp addition when processed at 120 rpm (Fig. 4a). Previous research has shown that low moisture content, high screw speed and high barrel temperatures produce a low density, this combination is typical for expanded products (Meng *et al.*, 2010; Wójtowicz *et al.*, 2015; Chen *et al.*, 2020; Lv *et al.*, 2018). High temperatures, which occur *e.g.* during the baking of gluten-free products supplemented with vegetables also affect the conformation changes in products (Drabinska *et al.*, 2018). In our work, however, the results of the analysis of variance concerning the effect of processing conditions and blends composition on BD showed that the screw speed as a single variable had a significant effect on BD only in the case of extrudates with kale, leek or onion pulp (Table 2).

Colour is a very important feature, because it provides information about changes that have occurred in the product during processing (Darvishi et al., 2014; Krishnaraj et al., 2019). The colour profile evaluated via the CIE-Lab scale indicated L\* values ranging from 71.09 to 90.87, a\* values from 1.36 to 9.45 and b\* values from 13.38 to 30.78 (Table 1). The highest values of L\* were found for the control rice snack products processed at 100 rpm. This may be related to the natural white colour of rice flour. In general terms, a decrease in lightness was observed in tandem with the increasing addition of vegetable pulps, as compared to the control rice snack products (Table 1). The most impressive changes occurred due to the type of vegetables used and their amount in the recipe as a result of increasing the amount of the additive and the decreasing proportion of rice flour. The lowest lightness was observed in snacks supplemented with kale pulp addition due to the natural dark green colour of fresh kale leaves. Low L\* values were also observed with the application of 10.0% (w/w) beetroot or carrot pulp. Of note, insignificant differences between these values occurred despite the fact that the natural colour of beetroot and carrot is quite different (deep purple and deep orange, respectively). We also saw the highest total colour change index  $\Delta E$  values for these additives (indicating significant differences compared to the control sample).

The most intensive redness a\* was obtained for ricebased snack products supplemented with 10.0% (w/w) beetroot pulp extruded at 80 rpm. An intensive yellow tint b\* was noted for snack items supplemented with 7.5% and 10.0% (w/w) beetroot or carrot pulp due to the presence of natural pigments such as the betalains responsible for the typical red colour of beetroot or the carotenoids that produce the yellow-orange colour of carrot. Because kale is a vegetable with a relatively high content of green chlorophyll pigments, low values of a\*, visually close to a green tint, were indicated for snacks supplemented with 5.0-10.0% (w/w) kale pulp (Table 1).

Due to the type of vegetable used, no significant differences in L\* values were found between the extrudates enriched with beetroot and carrot or between leek and onion (Table 1), while the amount of vegetable additives used had significant effects on the L\*, a\* and b\* values of all of the tested snack products.  $\Delta E$  values were at their lowest point (below 5) if onion pulp was applied as an additive, especially if 10.0% (w/w) was used, because of the natural light yellow colour similar to rice flour, indicating the insignificant differences visually observed in the colour of the snacks between the control rice snacks and the onion enriched puffs. The screw speed only had a significant effect on a\* and b\* colour coordinates in snack products with the addition of fresh leek pulp (Table 3). However, interactions between independent variables significantly affected the a\* values of all snack products, except for the extrudates supplemented with kale pulp.

Hardness is a peak force that is linked with ER, because less expanded snack products with a higher density tend to be harder (Hashemi et al., 2017; Shah et al., 2017). Maximum H (534 N) was found during the testing of rice snack products supplemented with 7.5% (w/w) leek pulp processed at 80 rpm, while the lowest values (328.5 and 348.0 N) were evidensed for rice based snacks with the addition of 10.0% (w/w) onion pulp extruded at 100 and 120 rpm, respectively. In general, a decrease in H was observed for all snack products supplemented with fresh vegetable pulp in relation to the control rice snack items when 80 rpm was applied during processing (Table 4). In addition, additives in amounts above 5.0% (w/w) resulted in significant changes to snack product hardness. This may be attributed to an increase in the initial moisture content of processed raw materials due to the presence of higher amounts of water originating from fresh vegatable pulps and a lower expansion of the snacks. At the same time, there were significant differences in H between the snack products produced at various rpm - especially when kale, leek and onion were applied (Table 4). Moreover, interactions between the content of vegetable additives and screw speed showed significant effects in hardness with regard to all of the tested snack products. However, as a single independent variable, the amount of additive on H only revealed a significant effect for snacks supplemented with beetroot, carrot or onion (Table 5).

The property of a desirable level of crispness is a manifestation of the fact that extrudates are easily broken because there are many small air cells inside the sample and thus a pleasant cellular texture with a low degree of brittleness and stiffness is achieved. The lowest value of force required for the destruction of the sample indicating a favourable crispness level was observed for snacks with 2.5% (w/w) carrot pulp extruded at 80 rpm (1.82 N), whereas the highest level was noted for snacks with a 7.5% (w/w) application of leek or onion pulp (Table 4). The addition of beetroot and carrot pulps allowed for the achievement of crispier snacks as compared with other vegetables. No significant differences were found with regard to the type of vegetable used compared to the control snack except with the application of 2.5-5.0% (w/w) of beetroot or carrot pulp, but the addition of vegetable pulp at a level above 7.5% (w/w) showed significant changes in crispness due to the more compact structure, lower expansion levels and increased density of the tested snacks (Table 4).

Interactions between independent variables had a significant effect on CR only for the snacks supplemented with carrot pulp, and the amount of additives only had a significant effect if carrot or onion pulp was used (Table 5). The maximum fracturability value was noted for snack products with 2.5% (w/w) kale pulp in the recipe, and when the snacks were produced at 120 rpm. The amount of additive alone had a significant effect on FR for snacks supplemented with beetroot pulp (Table 5). Generally, the Table 3. Results of analysis of variance of the effect of screw speed, additive type and interactions on colour profile of rice-based supplemented crisps

Independent variable	Additive type	Dependent variable	Sum of squares effect	df effect	Mean square effect	Sum of squares error	df error	Mean square error	F-test	<i>p</i> values
	Beetroot	L* a* b*	2187 885.9 4753	4 4 4	546.8 214.0 1188	696.8 152.3 360.5	145 145 145	4.81 1.05 2.49	113.8 203.8 478.0	$\begin{array}{c} 0.000^{\dagger} \\ 0.000^{\dagger} \\ 0.000^{\dagger} \end{array}$
	Carrot	L* a* b*	1 839 179.9 1 469	4 4 4	459.7 44.98 367.3	387.7 118.3 164.2	145 145 145	2.67 0.82 1.14	171.9 55.15 323.6	$\begin{array}{c} 0.000^{\dagger} \\ 0.000^{\dagger} \\ 0.000^{\dagger} \end{array}$
Content of the additive (%)	Kale	L* a* b*	5291 13.21 339.1	4 4 4	1 323 3.300 99.77	730.2 113.0 335.1	145 145 145	5.04 0.78 2.31	262.7 4.240 43.17	$\begin{array}{c} 0.000^{\dagger} \\ 0.003^{\dagger} \\ 0.000^{\dagger} \end{array}$
	Leek	L* a* b*	881.1 24.27 181.3	4 4 4	220.3 6.070 45.32	540.6 111.5 283.2	145 145 145	3.73 0.77 1.95	59.09 7.890 23.20	$\begin{array}{c} 0.000^{\dagger} \\ 0.000^{\dagger} \\ 0.000^{\dagger} \end{array}$
	Onion	L* a* b*	721.5 43.54 41.84	4 4 4	180.4 10.89 10.46	682.5 120.0 210.9	145 145 145	4.71 0.83 1.45	38.31 13.56 7.190	$\begin{array}{c} 0.000^{\dagger} \\ 0.000^{\dagger} \\ 0.000^{\dagger} \end{array}$
	Beetroot	L* a* b*	17.15 0.885 3.460	2 2 2	8.580 0.440 1.730	2 867 1 007 5 110	147 147 147	19.50 6.85 34.76	$0.440 \\ 0.060 \\ 0.050$	0.645 0.938 0.951
	Carrot	L* a* b*	10.26 6.330 14.62	2 2 2	5.130 3.140 7.310	2216 291.9 1619	147 147 147	15.08 1.99 11.02	0.340 1.590 0.660	0.710 0.210 0.520
Screw speed (rpm)	Kale	L* a* b*	14.98 1.140 7.290	2 2 2	7.490 0.700 3.640	6 006 124.8 726.9	147 147 147	40.86 0.85 4.94	0.180 0.830 0.740	0.830 0.436 0.480
	Leek	L* a* b*	4.880 7.970 48.33	2 2 2	2.440 3.990 24.16	1 417 127.8 416.2	147 147 147	9.64 0.87 2.83	0.260 4.580 8.530	$\begin{array}{c} 0.777 \\ 0.012^{\dagger} \\ 0.000^{\dagger} \end{array}$
	Onion	L* a* b*	9.090 5.230 3.840	2 2 2	4.540 2.620 1.920	1 395 158.3 248.9	147 147 147	9.49 1.08 1.69	0.480 2.430 1.130	0.620 0.092 0.320
	Beetroot	L* a* b*	2239 865.3 4801	14 14 14	159.9 61.81 342.9	644.6 142.8 312.3	135 135 135	4.77 1.06 2.31	33.50 58.44 148.2	$\begin{array}{c} 0.000^{\dagger} \\ 0.000^{\dagger} \\ 0.000^{\dagger} \end{array}$
	Carrot	L* a* b*	1 963 206.3 1 514	14 14 14	140.2 14.74 108.1	264.1 91.82 120.3	135 135 135	1.96 0.68 0.89	71.66 21.66 121.3	$\begin{array}{c} 0.000^{\dagger} \\ 0.000^{\dagger} \\ 0.000^{\dagger} \end{array}$
Content of the additive (%) × Screw speed	Kale	L* a* b*	5 353 18.41 521.4	14 14 14	382.4 1.310 37.24	667.6 107.8 212.8	135 135 135	4.95 0.80 1.58	77.32 1.650 23.62	$0.000^{\dagger}$ 0.074 $0.000^{\dagger}$
(rpm)	Leek	L* a* b*	997.0 57.15 343.1	14 14 14	71.22 4.080 24.51	424.7 78.64 121.4	135 135 135	3.15 0.58 0.90	22.64 7.010 27.26	$\begin{array}{c} 0.000^{\dagger} \\ 0.000^{\dagger} \\ 0.000^{\dagger} \end{array}$
	Onion	L* a* b*	835.8 73.79 54.31	14 14 14	59.70 5.270 3.880	568.1 89.74 198.5	135 135 135	4.21 0.66 1.47	14.19 7.930 2.640	$0.000^{\dagger}$ $0.000^{\dagger}$ $0.002^{\dagger}$

L\* – lightness; a\* – balance between redness (+) and greenness (-); b\* – balance between yellowness (+) and blueness(-); <sup>†</sup> indicates significant effect at  $\alpha = 0.05$ .

Table 4. The texture profile (n = 2) of rice-based snacks enriched with fresh vegetable pulp addition processed at various screw speeds

Vegetable type	Additive amount (%)	Screw speed (rpm)	H (N)	CR (N)	FR (N)	S (-)	C (N)
		80	$521.0 \pm 11.00^{\circ}$	$9.76\pm3.14^{\rm bc}$	$420.5\pm20.64^{\text{de}}$	$1.08\pm0.01^{\circ}$	$0.08\pm0.02^{\text{b}}$
Rice	0	100	$421.0 \pm 7.00^{b}$	$11.43 \pm 3.07^{cd}$	$374.0 \pm 16.00^{d}$	$0.95 \pm 0.16^{\rm bc}$	$0.10\pm0.03^{\rm bc}$
snacks	-	120	$474.5 \pm 6.50^{de}$	$12.44 \pm 1.74^{d}$	$415.0 \pm 3.00^{de}$	$0.90\pm0.09^{\mathrm{bc}}$	$0.11 \pm 0.02^{\circ}$
		80	$425.0 \pm 18.00^{\rm bc}$	$3.55\pm2.37^{\rm a}$	$372.0 \pm 4.00^{d}$	$1.33 \pm 0.43^{\circ}$	$0.02\pm0.01^{\mathrm{a}}$
	2.5	100	$474.5 \pm 13.50^{de}$	$7.18 \pm 1.10^{\rm ab}$	$368.0 \pm 17.00^{d}$	$1.40 \pm 0.28^{\circ}$	$0.02 \pm 0.01^{ab}$ $0.05 \pm 0.01^{ab}$
	210	120	$460.0 \pm 1.00^{de}$	$5.86 \pm 0.48^{\rm ab}$	$391.0 \pm 4.00^{de}$	$1.21 \pm 0.14^{d}$	$0.03 \pm 0.02^{a}$
		80	$368.0 \pm 18.00^{ab}$	$7.10 \pm 2.88^{ab}$	$294.0 \pm 6.00^{\rm bc}$	$1.34 \pm 0.04^{\circ}$	$0.09 \pm 0.01^{\rm bc}$
	5.0	100	$364.0 \pm 11.00^{ab}$	$15.22 \pm 2.88^{\circ}$	$338.0 \pm 12.00^{cd}$	$0.97 \pm 0.14^{\rm bc}$	$0.07 \pm 0.01^{\text{b}}$
	5.0	120	$358.0 \pm 9.00^{ab}$	$6.46 \pm 0.12^{ab}$	$204.5 \pm 19.50^{\circ}$	$1.03 \pm 0.01^{bc}$	$0.07 \pm 0.01^{\text{bc}}$ $0.10 \pm 0.01^{\text{bc}}$
Beetroot		80	$397.0 \pm 9.00^{ab}$	$7.83 \pm 3.87^{ab}$	$304.0 \pm 8.00^{\circ}$	$1.33 \pm 0.43^{\rm cd}$	$0.04 \pm 0.02^{\circ}$
	7.5	100	$371.5 \pm 5.50^{ab}$	$9.90 \pm 3.71^{\rm bc}$	$304.5 \pm 7.50^{\circ}$	$1.01 \pm 0.06^{\circ}$	$0.04 \pm 0.02$ $0.06 \pm 0.01^{\mathrm{ab}}$
	1.5	120	$371.5 \pm 5.50$ $380.0 \pm 15.00^{ab}$	$12.70 \pm 0.70^{d}$	$365.5 \pm 9.50^{d}$	$0.98 \pm 0.04^{\rm bc}$	$0.00 \pm 0.01$ $0.04 \pm 0.01^{a}$
			$434.0 \pm 18.00^{bc}$			$0.98 \pm 0.04$ $1.12 \pm 0.09^{cd}$	$0.04 \pm 0.01^{a}$ $0.03 \pm 0.01^{a}$
	10.0	80	$434.0 \pm 18.00$ $432.0 \pm 2.00^{bc}$	$\begin{array}{c} 15.30 \pm 2.80^{e} \\ 11.95 \pm 3.35^{cd} \end{array}$	$431.5 \pm 15.50^{\circ}$	$1.12 \pm 0.09$ $1.26 \pm 0.15^{de}$	
	10.0	100			$430.8 \pm 0.75^{\circ}$		$0.03 \pm 0.00^{a}$
		120	$406.0 \pm 3.00^{\text{b}}$	$8.61 \pm 2.00^{b}$	$430.0 \pm 15.00^{\circ}$	$1.41 \pm 0.11^{\circ}$	$0.03 \pm 0.02^{a}$
		80	$357.5 \pm 16.50^{ab}$	$1.82 \pm 0.53^{a}$	$181.7 \pm 6.35^{a}$	$1.00 \pm 0.09^{\circ}$	$0.07 \pm 0.02^{\rm b}$
	2.5	100	$439.5 \pm 17.50^{\rm bc}$	$12.02 \pm 2.88^{\rm cd}$	$283.5 \pm 12.50^{bc}$	$0.73 \pm 0.26^{ab}$	$0.04 \pm 0.01^{a}$
		120	$438.0 \pm 10.00^{bc}$	$4.63 \pm 0.38^{a}$	$404.5 \pm 12.50^{de}$	$0.86\pm0.06^{\mathrm{b}}$	$0.04\pm0.02^{\rm a}$
		80	$351.5\pm19.50^{ab}$	$6.30\pm1.15^{\rm ab}$	$314.5\pm14.50^{\circ}$	$1.11\pm0.27^{\circ}$	$0.04\pm0.02^{\rm a}$
	5.0	100	$386.5\pm16.50^{ab}$	$6.21\pm3.57^{\rm ab}$	$326.5\pm15.50^{\text{cd}}$	$1.40 \pm 0.42^{e}$	$0.03\pm0.02^{\rm a}$
Carrot		120	$365.0 \pm 6.00^{\mathrm{ab}}$	$5.53\pm0.86^{\rm ab}$	$302.5\pm1.50^{\circ}$	$0.73\pm0.35^{\rm ab}$	$0.06\pm0.02^{\mathrm{ab}}$
Currot		80	$502.0\pm13.00^{\text{de}}$	$10.80\pm0.80^{\circ}$	$468.5 \pm 16.50^{\circ}$	$1.07\pm0.06^{\circ}$	$0.06\pm0.01^{\text{ab}}$
	7.5	100	$358.5\pm9.50^{ab}$	$18.55 \pm 3.65^{\circ}$	$263.5 \pm 10.50^{\text{b}}$	$1.41 \pm 0.21^{\circ}$	$0.02\pm0.01^{\rm a}$
		120	$441.5\pm6.50^{\text{cd}}$	$12.11 \pm 1.48^{d}$	$296.0\pm8.00^{\rm bc}$	$0.57\pm0.14^{\rm a}$	$0.08\pm0.02^{\mathrm{b}}$
		80	$520.0\pm19.00^{\text{e}}$	$12.28\pm1.03^{\text{d}}$	$220.5\pm10.00^{\text{ab}}$	$0.92\pm0.42^{\rm bc}$	$0.07\pm0.04^{\rm b}$
	10.0	100	$400.5\pm5.50^{\mathrm{b}}$	$10.76\pm1.05^{\circ}$	$313.0\pm18.00^{\circ}$	$0.78\pm0.64^{\text{ab}}$	$0.08\pm0.05^{\rm b}$
		120	$435.0\pm19.00^{\rm c}$	$10.59\pm1.01^{\circ}$	$366.0 \pm \mathbf{18.00^d}$	$1.25\pm0.22^{\text{de}}$	$0.07\pm0.04^{\rm b}$
		80	$446.0\pm16.00^{\text{cd}}$	$10.93\pm2.07^{\circ}$	$374.0 \pm \mathbf{11.00^{d}}$	$0.87\pm0.13^{\text{b}}$	$0.08\pm0.02^{\rm b}$
	2.5	100	$392.0\pm14.00^{\text{ab}}$	$12.00\pm0.91^{\text{d}}$	$338.5\pm6.50^{\text{cd}}$	$1.27\pm0.45^{\text{de}}$	$0.11\pm0.07^{\rm c}$
		120	$528.0\pm11.00^{\circ}$	$11.22\pm0.18^{\circ}$	$499.0\pm18.00^{\circ}$	$0.94\pm0.04^{\tt bc}$	$0.08\pm0.02^{\rm b}$
		80	$445.5\pm17.50^{\text{cd}}$	$11.87 \pm 1.47^{\text{cd}}$	$385.5\pm27.50^{\text{de}}$	$0.92\pm0.02^{\rm bc}$	$0.07\pm0.01^{\text{b}}$
	5.0	100	$410.5\pm17.50^{\text{b}}$	$14.80\pm1.80^{\rm de}$	$333.5\pm8.50^{\text{cd}}$	$0.70\pm0.06^{\rm ab}$	$0.07\pm0.01^{\text{b}}$
		120	$347.0\pm7.00^{\rm a}$	$12.31\pm1.11^{\text{d}}$	$336.5\pm2.50^{\text{cd}}$	$1.09\pm0.29^{\circ}$	$0.08\pm0.03^{\rm b}$
Kale		80	$356.5\pm2.50^{ab}$	$12.04\pm0.42^{\text{d}}$	$337.0\pm3.00^{\text{cd}}$	$0.87\pm0.13^{\rm b}$	$0.12\pm0.01^{\circ}$
	7.5	100	$442.5 \pm 10.50^{cd}$	$13.02 \pm 0.08^{d}$	$406.0 \pm 17.00^{de}$	$1.17 \pm 0.20^{\rm cd}$	$0.03 \pm 0.01^{a}$
	,	120	$384.5 \pm 14.50^{ab}$	$12.10 \pm 0.11^{d}$	$363.5 \pm 15.50^{d}$	$1.33 \pm 0.58^{\circ}$	$0.05\pm0.03^{ab}$
		80	$404.0 \pm 15.00^{\text{b}}$	$15.26 \pm 1.94^{de}$	$379.0 \pm 20.00^{d}$	$1.29 \pm 0.35^{de}$	$0.04 \pm 0.01^{a}$
	10.0	100	$486.0 \pm 12.00^{\text{de}}$	$11.79 \pm 0.52^{cd}$	$378.0 \pm 19.00^{d}$	$1.04 \pm 0.27^{\circ}$	$0.02 \pm 0.02^{\rm a}$
	10.0	120	$353.0 \pm 9.00^{ab}$	$14.06 \pm 1.15^{de}$	$339.0 \pm 14.00^{\circ}$	$1.34 \pm 0.40^{\circ}$	$0.02 \pm 0.02^{a}$ $0.04 \pm 0.01^{a}$
		80	$427.5 \pm 15.50^{\rm bc}$	$12.21 \pm 0.90^{d}$	$345.0 \pm 16.00^{cd}$	$0.83 \pm 0.02^{b}$	$0.08 \pm 0.01^{\text{b}}$
	2.5	100	$427.5 \pm 19.50^{d}$ $467.5 \pm 19.50^{d}$	$12.21 \pm 0.90$ $14.25 \pm 6.65^{de}$	$376.0 \pm 4.00^{d}$	$0.85 \pm 0.02$ $0.86 \pm 0.03^{b}$	$0.03 \pm 0.01$ $0.06 \pm 0.01^{ab}$
	2.5	120	$467.5 \pm 19.50$ $448.5 \pm 8.50^{cd}$	$14.23 \pm 0.03$ $14.23 \pm 2.78^{de}$	$370.0 \pm 15.00^{cd}$	$1.26 \pm 0.38^{de}$	$0.00 \pm 0.01$ $0.04 \pm 0.02^{a}$
			$389.5 \pm 17.50^{ab}$	$11.27 \pm 0.97^{cd}$	$327.0 \pm 11.00^{cd}$	$0.75 \pm 0.19^{ab}$	$0.04 \pm 0.02$ $0.06 \pm 0.01^{\mathrm{ab}}$
	5.0	80 100	$389.5 \pm 17.50^{-1}$ $440.5 \pm 18.50^{\circ}$	$11.27 \pm 0.97^{d}$ $13.44 \pm 1.69^{d}$	$327.0 \pm 11.00^{-1}$ $362.5 \pm 17.50^{d}$	$0.75 \pm 0.19^{-1}$ $1.02 \pm 0.03^{\circ}$	$0.06 \pm 0.01^{ m ab}$ $0.05 \pm 0.04^{ m ab}$
	5.0		$440.5 \pm 18.50^{\circ}$ $416.0 \pm 11.00^{\circ}$	$13.44 \pm 1.69^{-1}$ $12.38 \pm 2.18^{-1}$	$362.5 \pm 17.50^{\circ}$ $380.5 \pm 16.50^{\circ}$		$0.05 \pm 0.04^{ m ab}$ $0.05 \pm 0.01^{ m ab}$
Leek		120				$1.01 \pm 0.19^{\circ}$	
	7.5	80	$534.0 \pm 1.00^{\circ}$	$13.51 \pm 2.18^{d}$	$449.0 \pm 17.00^{\circ}$	$0.81 \pm 0.03^{b}$	$0.03 \pm 0.02^{a}$
	7.5	100	$423.5 \pm 6.50^{bc}$	$11.14 \pm 2.04^{cd}$	$301.5 \pm 15.50^{\circ}$	$0.83 \pm 0.07^{\text{b}}$	$0.12 \pm 0.07^{\circ}$
		120	$397.5 \pm 31.50^{ab}$	$15.45\pm0.93^{de}$	$292.0 \pm 8.00^{bc}$	$1.00 \pm 0.08^{\circ}$	$0.07\pm0.02^{\mathrm{b}}$
		80	$461.5 \pm 15.50^{d}$	$11.99\pm0.92^{\rm cd}$	$444.5 \pm 19.50^{\circ}$	$0.86 \pm 0.11^{\text{b}}$	$0.09\pm0.03^{\rm bc}$
	10.0	100	$456.5 \pm 7.50^{cd}$	$13.58 \pm 0.52^{d}$	$415.0\pm5.00^{\text{de}}$	$0.99\pm0.01^{\rm bc}$	$0.12\pm0.03^{\rm c}$
		120	$353.0\pm20.00^{ab}$	$14.06\pm0.58^{\rm de}$	$339.5\pm2.50^{\rm c}$	$1.34\pm0.22^{\text{e}}$	$0.04\pm0.03^{\rm a}$

H – hardness, CR – crispness, FR – fracturability, S – springiness, C – cohesiveness; <sup>a-e</sup> means indicated with similar letters in columns do not differ significantly at  $\alpha = 0.05$ .

Vegetable type	Additive amount (%)	Screw speed (rpm)	H (N)	CR (N)	FR (N)	S (-)	C (N)
	2.5	80 100 120	$\begin{array}{c} 421.0\pm17.00^{bc}\\ 467.5\pm5.50^{d}\\ 438.5\pm7.50^{c} \end{array}$	$\begin{array}{c} 12.22\pm0.10^{d} \\ 14.25\pm1.30^{de} \\ 14.54\pm0.76^{de} \end{array}$	$\begin{array}{c} 306.5 \pm 7.50^{c} \\ 376.0 \pm 4.00^{d} \\ 349.0 \pm 13.00^{c} \end{array}$	$\begin{array}{c} 1.28 \pm 0.35^{\text{de}} \\ 0.86 \pm 0.35^{\text{b}} \\ 0.85 \pm 0.05^{\text{b}} \end{array}$	$\begin{array}{c} 0.05\pm 0.04^{ab}\\ 0.06\pm 0.03^{ab}\\ 0.07\pm 0.01^{b}\end{array}$
Onion	5.0	80 100 120	$\begin{array}{l} 457.0 \pm 14.00^{cd} \\ 467.0 \pm 12.00^{d} \\ 448.5 \pm 9.50^{cd} \end{array}$	$\begin{array}{c} 14.70 \pm 2.30^{\text{de}} \\ 11.02 \pm 0.22^{\text{cd}} \\ 13.24 \pm 1.51^{\text{d}} \end{array}$	$\begin{array}{c} 346.0\pm10.00^{c}\\ 381.5\pm15.50^{d}\\ 377.5\pm13.50^{d} \end{array}$	$\begin{array}{c} 0.98 \pm 0.13^{\rm bc} \\ 0.87 \pm 0.11^{\rm b} \\ 1.31 \pm 0.37^{\rm c} \end{array}$	$\begin{array}{l} 0.06\pm 0.02^{ab}\\ 0.06\pm 0.02^{ab}\\ 0.04\pm 0.02^{a}\end{array}$
Onion	7.5	80 100 120	$\begin{array}{l} 450.5\pm11.50^{cd}\\ 405.0\pm19.00^{b}\\ 367.5\pm6.50^{ab} \end{array}$	$\begin{array}{l} 17.25 \pm 0.25^{e} \\ 16.53 \pm 3.68^{e} \\ 15.63 \pm 2.27^{de} \end{array}$	$\begin{array}{l} 441.0\pm15.00^{\text{e}}\\ 339.5\pm19.50^{\text{c}}\\ 323.0\pm18.00^{\text{c}} \end{array}$	$\begin{array}{l} 1.11 \pm 0.35^{cd} \\ 1.31 \pm 0.46^{e} \\ 0.96 \pm 0.01^{bc} \end{array}$	$\begin{array}{l} 0.06\pm 0.02^{ab}\\ 0.02\pm 0.01^{a}\\ 0.07\pm 0.03^{b} \end{array}$
	10.0	80 100 120	$\begin{array}{l} 440.0\pm16.00^{c}\\ 328.5\pm13.50^{a}\\ 348.0\pm5.00^{a} \end{array}$	$\begin{array}{c} 14.80 \pm 2.54^{\text{de}} \\ 12.83 \pm 2.63^{\text{d}} \\ 12.13 \pm 0.78^{\text{d}} \end{array}$	$\begin{array}{c} 360.0\pm 3.00^{cd}\\ 328.5\pm 18.50^{c}\\ 279.5\pm 3.50^{b} \end{array}$	$\begin{array}{c} 1.27 \pm 0.07^{\rm de} \\ 0.95 \pm 0.05^{\rm bc} \\ 0.96 \pm 0.31^{\rm bc} \end{array}$	$\begin{array}{l} 0.05\pm 0.01^{ab}\\ 0.08\pm 0.02^{b}\\ 0.05\pm 0.01^{ab}\end{array}$

Table 4. Continuation

H – hardness, CR – crispness, FR – fracturability, S – springiness, C – cohesiveness; <sup>a-e</sup> means indicated with similar letters in columns do not differ significantly at  $\alpha = 0.05$ .

application of fresh vegetable pulp in amounts not exceeding 5.0% (w/w) lowered fracturability as compared to the control snacks. Furthermore, significant differences were noted between almost all of the snack products produced at 80 and 120 rpm (Table 4). Additionally, interactions between the content of vegetable additives and screw speed had significant effects on the FR of the snack products which included beetroot and carrot pulp (Table 5).

Directly expanded snacks are crispy and not springy, so springiness values were low and varied from 1.41 in rice snacks supplemented with 10.0% (w/w) beetroot pulp processed at 120 rpm, to 7.5% (w/w) for snacks with carrot pulp processed at 100 rpm, and up to 0.57 for rice snack products enriched with the addition of 7.5% (w/w) carrot pulp extruded at 120 rpm. With regard to the amount of vegetable pulp used and the variable screw speed achieved and interactions tested, no significant effects on S were found between all of the tested extrudates (Table 4).

The cohesiveness of these kinds of products is low due to the porous and expanded structure of extruded snack products. The highest values of C (0.12 N) were found in rice snack products supplemented with 7.5% (w/w) kale pulp processed at 80 rpm or 7.5 and 10.0% (w/w) leek pulp processed at 100 rpm. Due to the type of vegetable used, significant differences were found between the control rice snack products and snacks supplemented with a high content of beetroot and kale pulp (Table 4). However, independent variable interactions only showed a significant effect on C for snacks enriched with beetroot pulp, while the amount of additive had a significant effect on the cohesiveness of snacks with beetroot, carrot and kale pulp addition (Table 5).

Wójtowicz *et al.* (2018) added freeze-dried tomato to corn extrudates with the assumption that only snacks with a rating above 5 points were considered acceptable within

a 9-point hedonic evaluation. Based on this assumption, all snacks containing 10.0% (w/w) of vegetable pulp, with the exception of kale fortified snacks, may be considered undesirable.

Figure 5 shows the results of the consumer acceptability of snacks enriched with fresh vegetable pulps. In all cases, regardless of the rotational speed applied, the addition of 2.5% (w/w) vegetable pulp to the extrudates increased the acceptability of the product among consumers, in comparison to the control rice snacks. Snacks supplemented with 2.5% (w/w) leek pulp produced at 80 and 100 rpm (7.6 and 7.05, respectively) and with kale processed at 120 rpm (7.5) were the most acceptable. The content of the additive and the interactions between content and screw speed, therefore, had significant effects on the acceptability results (Table 5).

The appearance of the tested snacks varied depending on the type of vegetable pulp applied. However, most of the snacks were visually attractive (Fig. 6), but other quality features resulted in the elimination of snacks with the highest content of fresh vegetables. Snacks with a 10.0% (w/w) addition of vegetables were characterized by a rough surface and an irregular shape, especially when beetroot, carrot or kale were used. The results of the sensory acceptability test showed that the aplication of fresh pulps of beetroot, carrot, kale, leek, and onion to fortify snacks above 7.5% (w/w) is not recommended.

# CONCLUSIONS

1. With increased screw speed, an increase in the processing efficiency of snack products enriched with vegetable pulps was noted. An increase in the specific mechanical energy, in particular, for snack items enriched with beetroot, carrot and onion pulp by up to 2.5% (w/w) of the additive was also evident.

Table 5. Results of analysis of variance of the effect of screw speed, additive type and interactions on texture profile and acceptability rice-based supplemented snacks

Independent variable	Additive type	Dependent variable	Sum of squares effect	df effect	Mean square effect	Sum of squares error	df error	Mean square error	F-test	<i>p</i> values
		Н	50555	4	12639	19313	25	772.6	16.36	0.000 <sup>†</sup>
		CR	146.7	4	37.42	381.3	25	15.25	2.450	0.072
		FR	89715	4	22429	51725	25	2069	10.84	$0.000^{\dagger}$
	Beetroot	S	0.436	4	0.100	1.576	25	0.063	1.730	0.175
		С	0.023	4	0.006	0.009	25	0.000	15.80	$0.000^{\dagger}$
	А	111.1	4	27.77	305.2	220	1.387	20.01	$0.000^{\dagger}$	
	Н	3842	4	9613	71237	25	2850	3.370	$0.024^{\dagger}$	
		CR	286.2	4	71.56	321.7	25	12.87	5.560	$0.002^{\dagger}$
	<b>C</b> 1	FR	72106	4	17757	218393	25	8736	2.030	0.120
	Carrot	S	0.151	4	0.038	3.870	25	0.155	0.240	0.911
		С	0.018	4	0.003	0.023	25	0.009	3.240	$0.028^{\dagger}$
		А	252.2	4	63.05	247.5	220	1.125	56.05	$0.000^{\dagger}$
		Н	28406	4	7102	84779	25	3 3 9 1	2.090	0.112
<b>C</b> + + (		CR	26.87	4	6.72	111.4	25	4.450	1.510	0.230
Content of	17 1	FR	13368	4	3 3 4 2	69651	25	2786	1.200	0.336
the additive	Kale	S	0.375	4	0.094	2.832	25	0.013	0.830	0.521
(%)		С	0.015	4	0.004	0.032	25	0.001	2.890	$0.043^{\dagger}$
		А	56.21	4	14.05	143.4	220	0.652	21.57	$0.000^{\dagger}$
		Н	9982	4	2496	46112	25	1844	1.350	0.278
		CR	108.7	4	27.17	391.5	25	15.66	1.740	0.174
		FR	12856	4	3214	92729	25	3 709	0.870	0.498
	Leek	S	0.085	4	0.021	1.115	25	0.044	0.480	0.754
		С	0.007	4	0.002	0.036	25	0.001	1.22	0.326
		А	187.4	4	46.84	170.7	220	0.776	60.39	$0.000^{\dagger}$
		Н	41122	4	10281	45451	25	1818	5.650	$0.002^{\dagger}$
		CR	86.32	4	21.58	166.6	25	6.66	3.240	$0.028^{\dagger}$
	o .	FR	20778	4	5195	62968	25	2519	2.060	0.116
	Onion	S	0.112	4	0.028	2.505	25	0.100	0.280	0.888
		С	0.008	4	0.002	0.018	25	0.001	2.800	$0.047^{\dagger}$
		А	110.4	4	25.11	53.28	220	0.242	103.7	$0.000^{\dagger}$
		Н	1518	2	759.1	68353	27	2532	0.300	0.743
		CR	32.83	2	16.42	498.2	27	18.45	0.890	0.422
		FR	51.56	2	25.78	141 389	27	5237	0.010	0.995
	Beetroot	S	0.108	2	0.054	1.903	27	0.070	0.770	0.473
		С	0.001	2	0.000	0.031	27	0.001	0.330	0.718
		А	0.438	2	0.188	415.9	222	1.874	0.100	0.095
		Н	14478	2	7239	95212	27	3 5 2 6	2.050	0.148
		CR	0.71	2	35.35	537.2	27	19.90	1.780	0.188
Screw	<b>a</b>	FR	17397	2	8697	272 022	27	10075	0.860	0.433
speed (rpm)	Carrot	S	0.220	2	0.110	3.818	27	0.141	0.780	0.469
. (1)		С	0.001	2	0.001	0.034	27	0.001	0.450	0.639
		А	5.511	2	2.755	494.1	222	2.226	1.240	0.291
		Н	1608	2	804.1	111 577	27	4132	0.190	0.842
		CR	2.13	2	1.07	136.1	27	5.040	0.210	0.810
	77 1	FR	3 0 3 1	2	1516	79988	27	2962	0.510	0.605
	Kale	S	0.075	2	0.038	3.131	27	0.116	0.330	0.725
		Ċ	0.000	2	0.000	0.046	27	0.002	0.120	0.887
		Ā	3.920	2	1.960	195.7	222	0.881	2.240	0.110

H – hardness, CR – crispness, FR – fracturability, S – springiness, C – cohesiveness, A – acceptability, <sup>†</sup>indicates significant effect at  $\alpha = 0.05$ .

# Table 5. Continuation

Independent variable	Additive type	Dependent variable	Sum of squares effect	df effect	Mean square effect	Sum of squares error	df error	Mean square error	F-test	<i>p</i> values
		Н	6026	2	3013	50068	27	1854	1.62	0.216
		CR	47.07	2	23.53	453.1	27	16.78	1.40	0.263
	т 1	FR	10497	2	5248	95088	27	3 5 2 2	1.49	0.243
	Leek	S	0.057	2	0.028	1.142	27	0.042	0.67	0.519
		С	0.004	2	0.002	0.039	27	0.002	1.38	0.270
Screw		А	0.905	2	0.453	357.1	222	1.609	0.28	0.755
speed (rpm)		Н	10879	2	5440	75693	27	2803	1.94	0.163
		CR	2.750	2	1.37	250.1	27	9.26	0.15	0.863
	<u>.</u>	FR	3 3 9 9	2	1699	80347	27	2976	0.57	0.572
	Onion	S	0.109	2	0.054	2.508	27	0.093	0.58	0.564
		С	0.000	2	0.000	0.026	27	0.001	0.13	0.875
		Ā	0.005	2	0.003	153.7	222	0.692	0.004	0.996
		Н	64913	14	4637	4958	15	330.5	14.03	$0.000^{\dagger}$
		CR	334.7	14	23.91	196.3	15	13.09	1.83	0.130
		FR	116418	14	8315.57	25 023	15	1668	4.98	0.002 <sup>†</sup>
	Beetroot	S	0.903	14	0.065	1.109	15	0.074	0.87	0.598
		Č	0.026	14	0.002	0.006	15	0.000	4.91	$0.002^{\dagger}$
		Ă	111.9	14	7.992	304.4	210	1.450	5.51	$0.002^{\dagger}$
		Н	100984	14	7213	8706	15	580.4	12.43	$0.000^{\dagger}$
		CR	477.7	14	34.12	130.29	15	8.680	3.93	$0.000^{\dagger}$
		FR	250859	14	17919	38 560	15	2571	6.97	$0.000^{\dagger}$
	Carrot	S	1.660	14	0.119	2.377	15	0.158	0.748	0.703
		C	0.019	14	0.001	0.016	15	0.001	1.27	0.323
		A	274.4	14	19.74	223.2	210	1.063	18.57	0.020 <sup>†</sup>
		Н	92 858	14	6633	20327	15	1355	4.89	0.000 <sup>†</sup>
Content of		CR		14	4.22	79.16		5.280	4.89 0.80	
the additive			59.08				15			0.659
(%) x	Kale	FR	54717	14 14	3908	28302	15	1887	2.07	0.087
Screw		S C	1.062	14	0.076	2.145	15	0.143	0.53	0.878
speed (rpm)			0.027		0.002 4.515	0.019	15	0.001	1.48 6.95	0.230 0.000 <sup>†</sup>
		A	63.22	14		136.4	210	0.649		
		Н	46361	14	3311	9733	15	648.9	5.10	0.002 <sup>†</sup>
		CR	310.6	14	22.19	189.6	15	12.64	1.76	0.146
	Leek	FR	71935	14	5138	33 650	15	2243	2.29	0.062
		S	0.566	14	0.040	0.633	15	0.042	0.96	0.530
		С	0.022	14	0.002	0.022	15	0.002	1.06	0.457
		А	191.4	14	13.67	166.6	210	0.793	17.24	$0.000^{\dagger}$
		Н	77476	14	5534	9097	15	606.4	9.13	$0.000^{\dagger}$
		CR	123.1	14	8.790	129.8	15	8.65	1.02	0.485
	Onion	FR	55445	14	3960	28301	15	1887	2.10	0.083
	Smon	S	0.874	14	0.062	1.743	15	0.116	0.54	0.873
		С	0.014	14	0.001	0.013	15	0.001	1.19	0.371
		А	101.4	14	7.240	52.35	210	0.249	29.04	$0.000^{\dagger}$

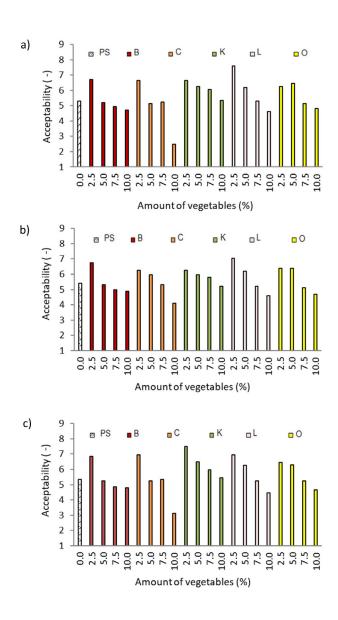
H – hardness, CR – crispness, FR – fracturability, S-springiness, C – cohesiveness, A - acceptability, <sup>†</sup>indicates significant effect at  $\alpha = 0.05$ .

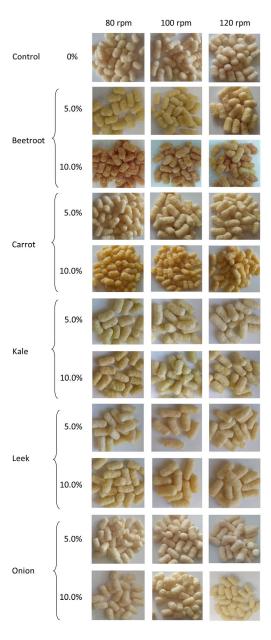
2. The presented results showed the various effects of the addition of different vegetable pulps on the physical properties and texture of the supplemented gluten-free snacks. The increased content of vegetable pulps had an impact on the reduction of the expansion index, as well as increasing the bulk density of the snack items.

3. The addition of fresh vegetable pulps darkened the final colour of the snack products. The colour profile was connected with the natural colour of the vegetables used.

The most intensive colour changes in the snacks were found if beetroot and kale pulps were applied as additives. The addition of fresh vegetable pulp to snack products processed at 80 rpm decreased hardness as compared to the control rice snacks.

4. The use of fresh vegetable pulps is an interesting alternative to the artificial enriching of snack products and eliminates the additional drying processing steps that serve to preserve thermo-sensitive nutritive compounds.





**Fig. 5.** Acceptability of rice-based snack products enriched with fresh vegetable pulps processed at various screw speeds: a) 80 rpm, b) 100 rpm, c) 120 rpm: (PS) control pure rice snacks, (B) beetroot, (C) carrot, (K) kale, (L) leek, (O) onion.

Moreover, the natural colour of the vegetables used. The idea of applying fresh vegetable pulp appears to be beneficial for the food industry as it is economically efficient due to the omission of the energy spent on the drying treatment and consumption of water during typical extrusion processing. However, due to the factor of consumer acceptability, it is not recommended to fortify snacks above 7.5% (w/w) with fresh pulps of beetroot, carrot, kale, leek and onion.

5. It is possible to produce an acceptable gluten-free snack product that has been enriched with vegetable additives.

Fig. 6. View of extruded snacks supplemented with fresh vegetable pulps: control rice snacks, 5.0 and 10.0% (w/w) of beetroot, carrot, kale, leek and onion, respectively, processed at various screw speeds.

**Conflicts of interest:** The authors declare that they have no conflict of interest.

#### REFERENCES

- AACC International, **2011.** Approved Methods of Analysis. AACC International, St. Paul, USA.
- Altan A., McCarthy K.L., and Maskan M., 2008. Evaluation of snack foods from barley-tomato pomace blends by extrusion processing. J. Food Eng., 84, 231-242. https://doi. org/10.1016/j.jfoodeng.2007.05.014

Anton A.A., Fulcher R.G., and Arntfield S.D., 2009. Physical and nutritional impact of fortification of corn starch-based extruded snacks with common bean (*Phaseolus vulgaris* L.) flour: Effects of bean addition and extrusion cooking. Food Chem., 113, 989-996.

https://doi.org/10.1016/j.foodchem.2008.08.050

- Baars A.E., Rubio-Valverde J.R., Hu Y., Bopp M., Brønnum-Hansen H., Kalediene R., Leinsalu M., Martikainen P., Regidor E., White Ch., Wojtyniak B., Mackenbach J.P., and Nusselder W.J., 2019. Fruit and vegetable consumption and its contribution to inequalities in life expectancy and disability-free life expectancy in ten European countries. Int. J. Public Health, 64, 861-872. https://doi.org/10.1007/s00038-019-01253-w.
- Baik B.K., Powers J., and Nguyen L.T., 2004. Extrusion of regular and waxy barley flours for production of expanded cereals. Cereal Chem., 8, 94-99. https://doi.org/10.1094/ CCHEM.2004.81.1.94
- Bascuñán K.A., Vespa M.C., and Araya M., 2017. Celiac disease: understanding the gluten free diet. Eur. J. Nutr., 56, 449-459. https://doi.org/10.1007/s00394-016-1238-5
- Bisharat G.L., Lazou A.E., Panagiotou N.M., Krokida M.K., and Maroulis Z.B., 2015. Antioxidant potential and quality characteristics of vegetable-enriched corn-based extruded snacks. Int. J. Food Sci. Techol., 52, 3986-4000. https:// doi.org/10.1007/s13197-014-1519-z
- Chen Y., Liang Y., Jia F., Chen D., Zhang X., Wang Q., and Wang J., 2020. Effect of extrusion temperature on the protein aggregation of wheat gluten with the addition of peanut oil during extrusion. Int. J. Biol. Macromol., 166, 1377-1386. https://doi.org/10.1016/j.ijbiomac.2020.11.017
- Darvishi H., Khoshtaghaza M.H., and Minaei S., 2014. Drying kinetics and colour change of lemon slices. Int. Agrophys., 28, 1-6. https://doi.org/10.2478/intag-2013-0021
- Drabinska N., Ciska E., Szmatowicz B., and Krupa-Kozak U., 2018. Broccoli by-products improve the nutraceutical potential of gluten-free mini sponge cakes. Food Chem., 267, 170-177.

https://doi.org/10.1016/j.foodchem.2017.08.119

- Food Industry Sustainability Strategy, **2006.** Department for Environment, Food and Rural Affairs, www.defra.gov.uk
- Hashemi N., Mortazavi S.A., Milani E., and Yazd F.T., 2017. Microstructural and textural properties of puffed snack prepared from partially defatted almond powder and corn flour. J. Food Process. Pres., 41, 12. https://doi.org/10.1111/ jfpp.13210
- Korkerd S., Wanlapa S., Puttanlek C., Uttapap D., and Rungsardthong V., 2016. Expansion and functional properties of extruded snacks enriched with nutrition sources from food processing by-products. Int. J. Food Sci. Technol., 53, 561-570.

https://doi.org/10.1007/s13197-015-2039-1

Kręcisz M., 2016. Energy consumption during production of corn extrudates in relation to the process parameters. Agric. Eng., 20, 125-131.

https://doi.org/10.1515/agriceng-2016-0034

Krishnaraj P., Anukiruthika T., Choudhary P., Moses J.A., and Anandharamakrishnan C., 2019. 3D extrusion printing and post-processing of fibre-rich snack from indigenous composite flour. Food Bioproc. Tech., 12, 1776-1786. https://doi.org/10.1007/s11947-019-02336-5

- Kunachowicz H., Nadolna I., Iwanow K., and Przygoda B., 2017. Tables of the composition and nutritional value of food (in Polish). PZWL, Warsaw, Poland.
- Lisiecka K. and Wójtowicz A., 2020. Possibility to save water and energy by application of fresh vegetables to produce supplemented potato-based snack pellets. Processes, 8, 153. https://doi.org/10.3390/pr8020153
- Lisiecka K., Wójtowicz A., Dziki D., and Gawlik-Dziki U., 2019. The influence of *Cistus incanus* L. leaves on wheat pasta. Int. J. Food Sci. Technol., 56(9), 4311-4322. https:// doi.org/10.1007/s13197-019-03900-9
- Lucas B.F., Morais M.G.D., Santos T.D., and Costa J.A.V., 2018. Spirulina for snack enrichment: Nutritional, physical and sensory evaluations. LWT-Food Sci. Technol., 90, 270-276. https://doi.org/10.1016/j.lwt.2017.12.032
- Lucas González R., Viuda Martos J., Pérez Alvarez A., and Fernández López J., 2016. Antioxidant potential and quality characteristics of Mediterranean fruit based extruded snacks. Int. J. Food Sci. Techol., 51, 2674-2681. https://doi. org/10.1111/ijfs.13257
- Lv Y., Glahn R.P., Hebb R.L., and Rizvi S.S.H., 2018. Physicochemical properties, phytochemicals and DPPH radical scavenging activity of supercritical fluid extruded lentils. LWT-Food Sci. Technol., 89, 315-321. https://doi.org/10.1016/j.lwt.2017.10.063
- Meng X., Threinen D., Hansen M., and Driedger D., 2010. Effects of extrusion conditions on system parameters and physical properties of chickpea flour based snack. Food Res. Int., 43, 650-658.

https://doi.org/10.1016/j.foodres.2009.07.016

- Oyebode O., Gordon-Dseagu V., Walker A., and Mindell J.S., 2014. Fruit and vegetable consumption and all-cause, cancer and CVD mortality: analysis of Health Survey for England data. J. Epidemiol. Commun. H., 68, 856-862. http://dx.doi.org/10.1136/jech-2013-203500
- Paraman I., Sharif M.K., Supriyadi S., and Rizvi S.S.H., 2015. Agro-food industry byproducts into value-added extruded foods. Food Bioprod. Process., 96, 78-85. https://doi. org/10.1016/j.fbp.2015.07.003
- Pęksa A., Kita A., Carbonell-Barrachina A., Miedzianka J., Kolniak-Ostek J., Tajner-Czopek A., Rytel E., Siwek A., Miarka D., and Drożdż W., 2017. Sensory attributes and physicochemical features of corn snacks as affected by different flour types and extrusion conditions. LWT-Food Sci. Technol., 72, 26-36.

https://doi.org/10.1016/j.lwt.2016.04.034

- Poliszko N., Kowalczewski P.L., Rybicka I., Kubiak P., and Poliszko S., 2019. The effect of pumpkin flour on quality and acoustic properties of extruded corn snacks. LWT-Food Sci. Technol., 14, 121-129. https://doi.org/10.1007/s00003-019-01216-6
- Rojas M.L., Silveira I., Esteves P., and Augusto D., 2020. Ultrasound and ethanol pre-treatments to improve convective drying: Drying, rehydration and carotenoid content of pumpkin. Food Bioprod. Process., 119, 20-30. https://doi. org/10.1016/j.fbp.2019.10.008
- Shah F.U.H., Sharif M.K., Butt M.S., and Shahid M., 2017. Development of protein, dietary fiber, and micronutrient enriched extruded corn snacks. J. Texture Stud., 48, 221-230. https://doi.org/10.1111/jtxs.12231

Shetty A.A., Magadum S., and Managanvi K., 2013. Vegetables as sources of antioxidants. J. Food Nutr. Disor., 2(1), 1000104.

http://dx.doi.org/10.4172/2324-9323.1000104

- Singha P., Muthukumarappan K., and Krishnan P., 2018. Influence of processing conditions on apparent viscosity and system parameters during extrusion of distiller's dried grains-based snacks. Food Sci. Nutr., 6, 101-110. https:// doi.org/10.1002/fsn3.534
- Stojceska V., Ainswirth P., Plunkett A., and Ibanoglu S., 2009. The effect of extrusion cooking using different water feed rates on quality of ready-to-eat snacks made from food byproducts. Food Chem., 114, 226-232. https://doi.org/10.1016/j.foodchem.2008.09.043
- Stojceska V., Ainsworth P., Plunkett A., İbanoğlu E., and İbanoğlu S., 2008. Cauliflower by-products as a new source of dietary fibre, antioxidants and proteins in cereal based ready-to-eat expanded snacks. J. Food Eng., 87, 554-563. https://doi.org/10.1016/j.jfoodeng.2008.01.009
- Usai-Satta P., Oppia F., Lai M., and Cabras F., 2017. Motility disorders in celiac disease and non-celiac gluten sensitivity: The impact of a gluten-free diet. Nutrients, 10(11), 1705. https://doi.org/10.3390/nu10111705
- Wójtowicz A., Lisiecka K., Mitrus M., Nowak G., Golian M., Oniszczuk A., Kasprzak K., Widelska G., Oniszczuk T.,

and Combrzyński M., 2019. Physical properties and texture of gluten-free snacks supplemented with selected fruit additions. Int. Agrophys., 33, 407-416. https://doi.org/10.31545/intagr/112563

Wójtowicz A., Mitrus M., Oniszczuk T., Mościcki L., Kręcisz M., and Oniszczuk A., 2015. Selected physical properties, texture and sensory characteristics of extruded breakfast cereals based on wholegrain wheat flour. Agric. Agric. Sci. Proc., 7, 301-308.

https://doi.org/10.1016/j.aaspro.2015.12.051

- Wójtowicz A., Oniszczuk A., Oniszczuk T., Kocira S., Wojtunik K., Mitrus M., Kocira A., Widelski J., and Skalicka-Woźniak K., 2017. Application of Moldavian dragonhead (*Dracocephalum moldavica* L.) leaves addition as a functional component of nutritionally valuable corn snacks. Int. J. Food Sci. Technol., 54, 3218-3229. https:// doi.org/10.1007/s13197-017-2765-7
- Wójtowicz A., Zalewska-Korona M., Jablońska-Ryś E., Skalicka-Woźniak K., and Oniszczuk A., 2018. Chemical characteristics and physical properties of functional snacks enriched with powdered tomato. Pol. J. Food Nutr. Sci., 68, 251-262. https://doi.org/10.1515/pjfns-2017-0028
- Yağcı S. and Göğüş F., 2008. Response surface methodology for evaluation of physical and functional properties of extruded snack foods developed from food-by-products. J. Food Eng., 86, 122-132.

https://doi.org/10.1016/j.jfoodeng.2007.09.018